

#### State of Arkansas Alcohol and Drug Abuse Coordinating Council

Asa Hutchinson Governor

#### Kirk Lane, Council Chair

Mike McCormick, Chair Law Enforcement Committee Kermit Channell, Chair Policy and Procedure Committee

Deborah Bledsoe, Chair Treatment and Prevention Committee

#### ARKANSAS ALCOHOL & DRUG ABUSE COORDINATING COUNCIL 1 p.m. on August 15, 2019

Arkansas State Police Headquarters #1 State Police Plaza Drive [Old Commission Room] Little Rock, AR 72209

I. Call to Order Kirk Lane, Council Chair Π. **Roll Call & Introductions** III. Review and Approval of July AADACC Minutes IV. **Committee Reports** 1. Law Enforcement Committee **Chief Hayes Minor** 2. Policy and Procedure Committee Kermit Channell 3. Prevention and Treatment Committee Deborah Bledsoe V. Monthly Reports 1. Monthly DF&A Financial Status Reports Autumn Hemphill Deborah Bledsoe 2. DBHS Prevention, Treatment and Recovery Reports 3. Mothers Against Drunk Driving (MADD) Report Yolanda Holmes VI. **Old Business** 1. Category 6 Database Kent Thompson 2. Block Grant Update Chuks Odor VII. **New Business** 1. MidSouth Partnerships for Success - RADD Derrick Newby/Kareba Tate Drug Director's Update VIII. Kirk Lane Х. Adjournment

Main Commission Room -AR State Police Building (#1 State Police Plaza Drive, Little Rock, AR 72209)

#### I. Council Members Present

Chairman Kirk Lane, Autumn Hemphill, Ben Udochi, Dr. Sara Jones, Joe Martin, Paul Stevens, Phil Hall (for Deborah Bledsoe), Chief Hayes Minor, Jason Johnson (for Jake Jones), Brad Nye, Major Jeff Bickerstaff (for Chief Jay Thompson), Nathan Smith, Teresa Belew, Bob Parker, George Weaver, Charis Mian (for Betsy Kindall), Kimberly Brown, CPT Ryan Brooks (for Lt. Col. Chuck Vereen), & Matt Burks (recorder).

#### II. Call to Order

After roll call, Council Chair Kirk Lane recognized a quorum. The previous meeting minutes for June 2019 minutes were reviewed; Bob Parker motioned to approve the minutes, with a second by Paul Stevens; All approved.

#### III. Law Enforcement Committee Report

The Law Enforcement Committee did not report, said Chief Minor.

#### IV. Policy & Procedure Committee Report

The Policy and Procedure Committee did not meet, said Kirk Lane.

#### V. Prevention & Treatment Committee

The Prevention & Treatment Committee did not meet, said Phil Hall.

#### VI. DF&A Financial Report:

Hemphill reported on the monthly memorandum provided to the Council which includes state and federal balances for the Special State Asset Forfeiture Fund (SSAFF) and the State Drug Crime Enforcement and Prosecution Grant Fund (Drug Crime Assessment Fee Fund). As of June 30, 2019, the cumulative totals for the SSAFF & the Drug Crime Fee Assessment Fund (DCFAF) are as follows:

- SSAFF balance is \$71,321.26;
- DCFAF balance is \$1,475,813.42;
- DCF grant expenditures totaled \$4,019.74;
- DCF total deposits are \$108,942.72.

#### VII. DAABHS Prevention, Treatment & Recovery Report

#### Statewide Individual Treatment Services Outcome Report (May 2019)

For the Statewide Substance Abuse Treatment (self-reported) data for April 2019, Phil Hall reported there were 374 adult admissions, 7 adolescent admissions, 2 pregnant admissions, for a total of 381 admissions. The primary substance of use was (1) methamphetamine, (2) alcohol, and (3) marijuana/hashish. There were a total of 235 discharges.

DASEP Report (May) \*self-reported – Hall reported 1,109 individuals were screened for a total of 11,284 individuals screened during this fiscal year. Education was provided to 538 individuals for a total of 5,747 individuals educated during this fiscal year. \$97,025 in fees was collected for a fiscal year total of \$969,640.

Quarterly report on Opioid Maintenance Treatment – As of June 30, 2019, there were 1,068 enrolled in Opioid Maintenance Treatment; 137 were from out-of-state; 84 traveled 55 miles or more one-way for treatment; 600 were male, 468 were female, 42 were black, 990 were white, 26 were Hispanic, and 10 listed as other race. The top 3 primary substances of addiction: (1) 449 for Hydrocodone, (2) 434 for Methadone, and (3) 266 for Oxycodone. Quarterly totals: 181 admissions, 100 discharges, 8 pregnant, and 2 patient deaths (not methadone related).

Prevention – Prevention Coordinator Joycelyn Pettus said for the Substance Abuse Block Grant that the Continuing Application Proposals (CAPs) were sent to the Regional Prevention Providers (RPPs) on April 1. CHI St. Vincent will not be completing a CAP for next year as they do not wish to continue to contract. UALR MidSouth has developed an RFP for Region 8 that will be posted in July. The RPPs have served a population of 1,531,764 as they provided populations through these strategies (for June):

- Information Dissemination: 144,828 ٠
- Education: 2,286
- Community Based Process: 66,142 •
- Environmental: 1,318,412 •
- Alternatives: 3 •
- **Problem Identification: 5** •
- Section 1926 Tobacco: 88 •

MidSouth updated the online Substance Abuse Prevention Training and the changes were uploaded in June. The following are the number of people who completed the training for June 2019:

٠	Prescription Drug Misuse and Abuse:	12
•	Heroin, Cocaine, and Other Drugs:	11
•	Marijuana and Other Drugs:	13
•	Tobacco:	13
•	Alcohol:	19
٠	Substance Use and the Military:	16

For the month of June, a total of 21 people completed the training. This represents a total of 2,605 (completion of any section) and represents approximately 883 different individuals since the trainings went live on July 25, 2017. (For further details, see the July AADACC packet)

For the Partnership for Success Grant, Pettus said in June that MidSouth developed the PFS Marketing Campaign – RAAD (Rise Above Alcohol & Drugs)

The Prescription Drug Overdose Grant and State Targeted Response to Opioid Crisis details are listed in the July AADACC packet provided by DAABHS PDO Project Director Helenia Valencino. For June 194 First Responders and 57 School Nurses received Naloxone training.

DAABHS Early Intervention & Prevention Director Tenesha Barnes said for Arkansas Prevention Needs Assessment (APNA) which goes out to 6, 8, 10 and 12 grade students in Arkansas Schools – Barnes said they attended a Community Anti-Drug Coalitions of America conference in Dallas, Texas and Arkansas was being praised for accomplishments, five states have reached out to ask about how Arkansas achieved that success and three states have reached out to have Arkansas representatives assist them with their PNA participation from school districts. Barnes said the APNA booklet is available online.

Kirk Lane added that 146 school districts are participating, 17 declined to participate and 14 school districts gave no response. He said a letter was sent from his office encouraging school districts to participate in the APNA survey to improve data. Lane said they are looking at the data in our grants as part of an evaluation process. He encouraged members to reach out to school district officials who are not participating to encourage them to participate. Lane said the RPPs will go to the schools and do the APNA work. He said a lot of agencies use this data to apply for grants, and it will affect were services and funding will be implemented, "so it is a very important factor." and it also includes non-drug & alcohol questions, including vaping, bullying, etc.

**Treatment** – State Peer Recovery Coordinator Jimmy McGill said they have successfully implemented peer recovery in the Division of Youth Services. He said the Peer Recovery Specialist has implemented a curriculum address drugs, alcohol and gang related situations for at-risk-youth. He said AFMC has applied for a grant for Franklin and Dallas counties that will allow Peer Recovery Specialists to work in those areas.

- VIII. Mothers Against Drunk Driving (June) report: Yolanda Holmes said there were 21 classes, 676 number of attendees, with a total revenue of \$8,243. She said weather related issues (flooding) caused a decrease in attendees and revenue, but they have provided alternatives to those that were not able to attend.
  - IX. Old Business Hemphill said they are working with the 3<sup>rd</sup> Judicial District Drug Task Force to revamp the DTF and to utilize the BRYNE JAG funds. Lane said in the June AADACC meeting, it was the will of the council to monitor the 3<sup>rd</sup> DTF and take no action at this time.
  - X. New Business Kenya Buffington, DFA Program Manager, said the JAG 19 Strategic Plan Core Team Planning & Assessing team continues to work on the plan, and a work in progress was submitted on June 25 with the JAG application, and the core team continues to meet and fine tune the goals and objectives. She said the plan is to have a completed plan by October.

A presentation on Data Waived Practitioner Mapping was given by Kent Thompson from AFMC, Roshonda Bowden and Peggy Hill from UAMS. Hill said the MATRIARC (Medication Assisted Treatment Recovery Initiative for Arkansas Rural Communities) program is a partnership with the Psychiatric Research Institute and the Arkansas Department of Human Services designed to expand evidence-based treatment for opioid use disorders. An addiction psychiatrist is available free of charge via telephone to offer consultations to primary care physicians, general psychiatrists, advanced practice nurses, physician assistants and mental health professionals providing medication-assisted treatment to patients dealing with opioid use disorder (for more information: <u>https://psychiatry.uams.edu/clinical-care/cast-2/matriarc/</u>). Hill said the program had a slow start but has progressed with time on increasing participation. She said they use Project ECHO, which provides weekly video conferences to community health centers needing assistance in opioid addiction treatment. Hill said they now have 15 physicians signed up to take the Data Waivered Medication Assisted training and have physicians and nurse practitioners now calling them with interest in the program. She said the map (shown by Thompson during the meeting) not only shows where the MAT facilities are, but were the areas of need are as well. Hill said they will be on the road for the next 8-weeks in assisting facilities in becoming MAT waivered and having Peer Recovery Specialists in their offices, as well as finding grant opportunities.

Jennifer Shuler, DAABHS Nurse Practitioner/Co-State Opioid Treatment Authority, added that she has 42 nurse practitioners ready and willing to offer MAT but need collaborative facilities. Lane added that when the program started there were 80 MAT DEA-Waivered and we are now at 252 in the state. He said there barriers including individuals having to drive more than 50 miles for treatment, there's stigma attached with MAT from some physicians, there's misunderstandings about the value, and there's not a lot money in it. "Those are some of things we are trying to get past and understanding the value ... because treatment and recovery does work," Lane said. "When we first started this we were in the bottom 10% in the nation for the ability to provide [MAT] treatment ... we still have a long way to go, but we are getting there."

#### XI. Director's Update

Lane said there were 270 lives saved by naloxone reversals to date. He said in working with the State Board of Education, the DARE program for elementary age students has been revamped nationally including new curriculum including vaping and opioids. Lane said he evaluated the curriculum and pointed out that the students have take-home materials to speak to their parents about, which he said is important because the largest opioid overdoses statistically are the adults – thus, opening lines of communication. He has asked them to consider opening the curriculum up for middle school through high school students. He said they are considering having it implemented through the Criminal Justice Institute to train School Resource Officers and other personnel, starting in 2020. Lane said APNA may be an evaluation factor for the DARE program, and therefore he is pushing for a mandated APNA, "because we don't have a uniformed prevention program in our schools." He said there is not a standardized model, but DARE has worked hard on a "really nice model." Lane said CJI has agreed to pick up some of the funding based on funds received from the governor's office, for the DARE program. He said if everything goes well, it could be implemented into schools by fall of 2020. He said they have resubmitted a grant application with Blue & You to get 5 more TruNarc<sup>™</sup> Handheld Narcotics Analyzer for Drug Tasks Forces to use on Arkansas interstates.

XII. Adjournment: The meeting was adjourned upon motion from Chief Hayes Minor.



*STATE OF ARKANSAS OFFI* **Department of Finance and Administration** 

**OFFICE OF INTERGOVERNMENTAL SERVICES** 

1515 West Seventh Street, Suite 412 Post Office Box 8031 Little Rock, Arkansas 72203-8031 Phone: (501) 682-1074 Fax: (501) 682-5206 http://www.state.ar.us/dfa

## MEMORANDUM

То:	Paul Louthian, DFA State Comptroller Arkansas Alcohol and Drug Abuse Coordinating Council
From:	Autumn Hemphill, Statewide Program Manager
Subject:	Special State Asset Forfeiture Fund, Drug Crime Fee Assessment
Date:	August 10, 2019

Listed below are the cumulative totals for the Special State Asset Forfeiture Fund and the Drug Crime Fee Assessment Fund as of July 31, 2019.

Special State Asset Forfeiture Fund (TAF0000 State)	\$0.00
---	--------

 Drug Crime Fee Assessment Fund (SEP0000)
 \$1,580,756.30

 -DCF Grants (Obligated-July 2019)
 [\$1,465,068.78]

 -DCF Grants Remaining Balance
 [\$1,465,086.78]

 -Available for Future Awards
 \$115,687.52

DCF expenditures for July 2019 totaled

\$ 3,357.31

	2016	2017	2018	2019	2020			
Month								
July	91,506.06	98,388.03	116,192.90	108,859.16	104,942.88			
August	95,495.86	86,970.32	94,506.11	112,295.86				
September	89,634.80	96,150.93	108,011.58	105,774.09				
October	96,341.09	96,840.96	118,957.54	90,507.23				
November	97,582.53	92,032.66	101,619.00	114,943.19				
December	84,409.15	93,687.34	96,021.58	100,364.12				
January	84,950.68	74,956.24	87,687.13	95,655.58				
February	78,101.98	95,267.91	102,473.77	114,905.12				
March	145,784.59	139,174.58	142,417.92	123,051.39				
April	128,911.50	143,636.28	156,510.14	150,446.67				
May	115,664.95	106,599.89	120,841.83	121,360.57				
June	95,920.83	106,980.99	119,241.15	108,942.72				
Fiscal Year Total	1,204,304.02	1,230,686.13	1,364,480.65	1,347,105.70	104,942.88			
Cumulative Totals				1,347,105.70	1,452,048.58			
ļ								
Average Monthly Deposits	100,358.67	102,557.18	113,706.72	112,258.81	104,942.88			

#### Drug Crime Assessment Fee

July 2019				
TOTAL DEPOSITS	\$	104,942.88		
TOTAL DCF EXPENDITURES	\$	(3,357.31)		
NET DEPOSIT	\$	101,585.57		

## DRUG TASK FORCES (DTF) UTILIZATION REPORT

JAG FY17 and State Match

#### 2018-19 GRANT YEAR

DTF name	Federal Award	Federal Spent	Federal Award Balance	% utilized	State Match	Spent	State Match Balance	% utilized
1ST DTF	\$79,365.95	\$79,365.95	\$0.00	100.00%	\$ 37,890.70	\$37,890.70	\$0.00	100.00%
2nd DTF	\$66,049.77	\$66,049.77	\$0.00	100.00%	\$ 31,533.33	\$31,533.33	\$0.00	100.00%
3rd DTF	\$61,364.80	\$19,451.04	\$41,913.76	31.70%	\$ 29,296.64	\$29,296.66	\$0.00	100.00%
4th (Fayetteville) DTF 5th DTF	\$91,318.50 \$71,988.00	\$91,318.50 \$71,988.00	\$0.00 \$0.00		\$ 43,597.06 \$ 34,373.11	\$43,597.06 \$34,373.11	\$0.00 \$0.00	100.00% 100.00%
Searcy (6th) DTF	\$61,787.68		\$0.00		\$ 29,497.52			100.00%
	301,787.08	<b>301,707.00</b>	Ş <b>U.</b> UU	100.00%	\$ 29,497.52	\$29,497.52	30.00	100.00%
Texarkana (7th) DTF	\$72,241.41	\$70,468.71	\$1,772.70	97.55%	\$ 34,489.32	\$34,489.33		100.00%
9 East DTF	\$95,886.47	\$95,861.92	\$24.55	99.97%	\$ 45,777.89	\$45,777.89	\$0.00	100.00%
9 West DTF	\$79,473.74	\$74,999.02	\$4,474.72	94.37%	\$ 37,942.16	\$37,932.30	\$9.86	99.97%
10th DTF	\$88,473.82	\$88,317.24	\$156.58	99.82%	\$ 42,238.97	\$42,238.97	\$0.00	100.00%
11th West DTF	\$62,557.64	\$61,890.42	\$667.22	98.93%	\$ 29,866.14	\$29,866.14	\$0.00	100.00%
12th DTF	\$85,405.72	\$85,405.71	\$0.01	100.00%	\$ 40,774.20	\$40,774.21	\$0.00	100.00%
13th DTF	\$102,662.25	\$102,662.25	\$0.00	100.00%	\$ 49,012.77	\$49,012.77	\$0.00	100.00%
14th DTF	\$83,812.08	\$81,344.65	\$2,467.43	97.06%	\$ 40,013.36	\$40,013.36	\$0.00	100.00%
15th DTF	\$74,524.64	\$74,524.64	\$0.00	100.00%	\$ 35,579.38	\$35,579.38	\$0.00	100.00%
16th DTF	\$89,919.26	\$89,919.26	\$0.00	100.00%	\$ 42,929.04	\$42,929.04	\$0.00	100.00%
18 East DTF	\$58,547.44	\$58,547.44	\$0.00	100.00%	\$ 27,951.58	\$27,951.58	\$0.00	100.00%
18 West DTF	\$48,477.48	\$48,327.19	\$150.29	99.69%	\$ 23,144.00	\$23,144.00	\$0.00	100.00%
20th DTF	\$91,202.79	\$90,777.59	\$425.20	99.53%	\$ 43,541.83	\$43,541.83	\$0.00	100.00%
TOTALS	\$1,465,059.44	\$1,413,006.98	\$52,052.46	96.45%	\$699,449.00	\$699,439.18	\$9.84	100.00%

Balances as of 08/10/19

## DRUG TASK FORCES (DTF) UTILIZATION REPORT

JAG FY18 and Local Match

#### 2018-19 GRANT YEAR

DTF name	Federal Award	Federal Spent	Federal Award Balance	% utilized	Local Match	Spent	Local Match Balance	% utilized
1ST DTF	\$79,365.95	\$79,034.73	\$331.22	99.58%	\$ 15,873.19	\$15,873.19	\$0.00	100.00%
2nd DTF	\$66,049.77	\$55,148.07	\$10,901.70	83.49%	\$ 13,209.95	\$11,994.76	\$1,215.19	90.80%
3rd DTF	\$61,364.80	\$4,839.91	\$56,524.89	7.89%	\$ 12,272.96	\$0.00	\$12,272.96	0.00%
4th (Fayetteville) DTF			\$0.00		\$ 18,263.70	\$18,263.70		100.00%
5th DTF	\$71,988.00		\$0.00	100.00%		\$14,399.60	\$0.00	100.00%
Searcy (6th) DTF	\$61,787.00	\$60,720.94	\$1,066.06	98.27%	\$ 12,357.40	\$12,033.40	\$324.00	97.38%
Texarkana (7th) DTF	\$72,241.41	\$68,118.48	\$4,122.93	94.29%	\$ 14,448.28	\$14,448.28	\$0.00	100.00%
9 East DTF	\$95,886.47	\$89,530.78	\$6,355.69	93.37%	\$ 19,177.29	\$16,728.62	\$2,448.67	87.23%
9 West DTF	\$79,473.74	\$31,229.64	\$48,244.10	39.30%	\$ 15,894.75	\$7,055.63	\$8,839.12	44.39%
10th DTF	\$88,473.82	\$61,757.40	\$26,716.42	69.80%	\$ 17,694.77	\$17,694.77	\$0.00	100.00%
11th West DTF	\$62,557.65	\$34,476.39	\$28,081.26	55.11%	\$ 12,511.53	\$12,511.53	\$0.00	100.00%
12th DTF	\$85,405.72	\$80,375.85	\$5,029.87	94.11%	\$ 17,081.14	\$16,050.40	\$1,030.74	93.97%
13th DTF	\$102,662.25	\$102,556.55	\$105.70	99.90%	\$ 20,532.45	\$20,509.37	\$23.08	99.89%
14th DTF	\$83,812.08	\$77,450.69	\$6,361.39	92.41%	\$ 16,762.42	\$14,450.00	\$2,312.42	86.20%
15th DTF	\$74,524.64	\$74,524.64	\$0.00	100.00%	\$ 14,904.93	\$14,904.93	\$0.00	100.00%
16th DTF	\$89,919.26	\$89,320.04	\$599.22	99.33%	\$ 17,983.85	\$17,983.85	\$0.00	100.00%
18 East DTF	\$58,547.44	\$58,541.67	\$5.77	99.99%	\$ 11,709.49	\$11,709.49	\$0.00	100.00%
18 West DTF	\$48,477.48	\$40,821.61	\$7,655.87	84.21%	\$ 9,695.50	\$9,460.60	\$234.90	97.58%
20th DTF	\$91,202.80		\$4,533.88		\$ 18,240.56	\$18,240.54	\$0.02	100.00%
TOTALS	\$1,465,058.78	\$1,258,422.81	\$206,635.97	85.90%	\$293,013.76	\$264,312.66	\$28,701.10	90.20%

Effective February 01, 2019 (JAG 18 Subawards)

Balances as of 08/10/19

## DRUG TASK FORCES (DTF) UTILIZATION REPORT


Drug Crime Fund (DCF) SFY 2020 and Local Match

#### 2019-2020 GRANT STATE FISCAL YEAR

DRUG TASK FORCE (DTF)	DCF Award	DCF Spent	DCF Award Balance	% utilized	Local Match	Local Match Spent	Local Match Balance	% utilized
1st DTF	\$79,365.95	\$0.00	\$79,365.95	0.00%	\$ 15,873.19	\$0.00	\$15,873.19	0.00%
2nd DTF	\$66,049.77	\$0.00	\$66,049.77	0.00%	\$ 13,209.95	\$0.00	\$13,209.95	0.00%
3rd DTF	\$61,364.80	\$0.00	\$61,364.80	0.00%	\$ 12,272.96	\$0.00	\$12,272.96	0.00%
4th (Fayetteville) DTF	\$91,318.50		\$91,318.50		\$ 18,263.70	\$0.00		0.00%
5th DTF	\$71,998.00	\$0.00	\$71,998.00		\$ 14,399.60	\$0.00	\$14,399.60	0.00%
Searcy (6th) DTF	\$61,787.37	\$0.00	\$61,787.37	0.00%	\$ 12,357.75	\$0.00	\$12,357.75	0.00%
Texarkana (8th S JD)								
DTF	\$72,241.41	\$0.00	\$72,241.41	0.00%	\$ 14,448.28	\$0.00	\$14,448.28	0.00%
9th East DTF	\$95,886.47	\$0.00	\$95,886.47	0.00%	\$ 19,177.29	\$0.00	\$19,177.29	0.00%
9th West DTF	\$79,473.74	\$0.00	\$79,473.74	0.00%	\$ 15,894.75	\$0.00	\$15,894.75	0.00%
10th DTF	\$88,473.82	\$0.00	\$88,473.82	0.00%	\$ 17,694.77	\$0.00	\$17,694.77	0.00%
11th West DTF	\$62,557.65	\$0.00	\$62,557.65	0.00%	\$ 12,511.53	\$0.00	\$12,511.53	0.00%
12th DTF	\$85,405.72	\$0.00	\$85,405.72	0.00%	\$ 17,081.14	\$0.00	\$17,081.14	0.00%
13th DTF	\$102,662.25	\$0.00	\$102,662.25	0.00%	\$ 20,532.45	\$0.00	\$20,532.45	0.00%
14th DTF	\$83,812.08	\$0.00	\$83,812.08	0.00%	\$ 16,762.42	\$0.00	\$16,762.42	0.00%
15th DTF	\$74,524.64	\$0.00	\$74,524.64	0.00%	\$ 14,904.92	\$0.00	\$14,904.92	0.00%
16th DTF	\$89,919.26	\$0.00	\$89,919.26	0.00%	\$ 17,983.85	\$0.00	\$17,983.85	0.00%
18th East DTF	\$58,547.44	\$0.00	\$58,547.44	0.00%	\$ 11,709.49	\$0.00	\$11,709.49	0.00%
18th West DTF	\$48,477.44	\$0.00	\$48,477.44	0.00%	\$ 9,695.50	\$0.00	\$9,695.50	0.00%
20th DTF	\$91,202.81	\$0.00	\$91,202.81	0.00%	\$ 18,240.55	\$0.00	\$18,240.55	0.00%
TOTALS	\$1,465,069.12	\$0.00	\$1,465,069.12	0.00%	\$293,014.09	\$0.00	\$293,014.09	0.00%


Effective July 01, 2019 (DCF 2020 Subawards)

Balances as of 08/10/19



## **ADMISSIONS DATA**

Admissions Count					
Adult Admissions	377				
Adolescent Admissions (Under 18)	6				
Total Admissions	383				
Pregnant Admissions (# included in Adult Admissions)	5				
Treatment Admissions Measurements		Count	%		
Without prior substance abuse treatment		287	75%		
Employed at admission (full time and part time)		52	14%		
Educational or skill development program at admission		3	1%		
Homeless at admission		90	23%		
No substance use during month prior to admission (primar	ry problem)	73	19%		
Arrested within the past 30 days prior to admission		49	13%		
Attended social support program (w/ in past 30 days) at admission			15%		
Top primary substance used		Methamphetamine (120)			
		Alcohol (119)			
		Marijuana/Hashish (46)			
Admissions Counts	s by Initial Prog	gram			
Observational Detox		4	1%		
Medical Detox		52	14%		
Residential		140	37%		
JDC Residential			0%		
Adolescent Residential			0%		
Specialized Women Services (SWS)			2%		
Women entering SWS with their children (included in SWS count)			1%		
Outpatient			40%		
JDC Outpatient			1%		
Day Treatment (Partial Day)		22	6%		



#### **Detoxification Admissions Outcomes**

Count of Detox admissions which transitioned to another treatment modality, remained in Detox, or exited from Detox and did not seek further treatment

Total Detox Admissions	56		
Transitioned to Residential	27	48%	
Transitioned to Outpatient	0	0%	
Transitioned to Day Treatment (Partial Day)	1	2%	
Remained in Detox	0	0%	
Did not seek further treatment exited from Detox	28	50%	
Other	0	0%	

## **DISCHARGE DATA**

Treatment Discharge Measureme	ents		
Total program discharges	252		
Reason for discharge	Count	%	
Completed treatment w/no use	99	39%	
Client died	0	0%	
Client left against professional advice	41	16%	
Discharged for noncompliance with program rules - program decision	14	6%	
Incarcerated	1	0%	
Referred outside this program	43	17%	
Transferred to a non-ADMIS program or facility	2	1%	
Transferred to another program or facility - ADMIS	40	16%	
Treatment completed but still some alcohol and/or drug use	1	0%	
Unknown	11	4%	

#### Arkansas Department of Human Services Division of Behavioral Health Services 06/01/2019-06/30/2019 Substance Abuse Treatment Outcomes All Treatments **Statewide**

Total Program Discharges 252	National Outcome Measures for Current Discharges <sup>a</sup>			
	At Admission <sup>b</sup> At Dischar			narge
	Count	%	Count	%
Employed at admission and discharge (full time and part time)	26	10%	27	11%
Educational or skill development program at admission and discharge	3	1%	3	1%
Homeless at admission and discharge	77	31%	40	16%
No drug use during month prior to admission and discharge (primary problem)	22	9%	86	34%
Arrested in the past 30 days prior to admission and discharge	37	15%	0	0%
Attended social support program (w/ in past 30 days) at admission and discharge	31	12%	129	51%

#### Catchment Areas are as follows:

Catchment Area 1: Ozark Guidance Center, Catchment Area 2: Ozark Guidance Center, Counseling Associates, Northeast Arkansas Community Mental Health Center DBA Mid-South Health Systems, Catchment Area 3: Northeast Arkansas Community Mental Health Center DBA Mid-South Health Systems, Catchment Area 5: Quapaw House, Catchment Area 6, 10<sup>th</sup> District DBA New Beginnings, Catchment Area 7: Southwest Arkansas Counseling and Mental Health Center, Catchment Area 8 Recovery Centers Arkansas

#### Subcontractors serve catchment areas as follows:

Area 1 – Harbor House, Inc., Quapaw House, Inc., Recovery Centers of Arkansas, United Methodist Children's Home, Area 2 – Quapaw House, Inc. Harbor House, Inc., Recovery Centers of Arkansas, United Methodist Children's Home, Area 3 – Crowley's Ridge, Quapaw House, United Methodist Children's Home, Little Rock Adolescent Center, Area 4 – ARVAC, Area 5 – Counseling Associates, Area 6 – Jefferson Comprehensive Counseling Associates, Better Community Development, Quapaw House, Southeast Arkansas Behavioral Healthcare, Health Resources of Arkansas, Area 7 – United Methodist Children's Home, 10<sup>th</sup> District Substance Abuse Treatment Center, Harbor House, Quapaw House, Area 8 – Better Community Development, Counseling Clinic, Family Service Agency, Quality Living Center, United Methodist Children's Home

National Outcome Measures - A measurement used by Substance Abuse and Mental Health Services Administration (SAMHSA) are composed of domains, outcomes, and measures determine to see whether the expected outcome was achieved.

<sup>b</sup>The Admissions data are all the current discharges clients.

Client counts are unduplicated across funded providers in the statewide report. Client counts are not unduplicated across funded providers in the provider reports. If a client was admitted to two different providers during the reporting period, the client was counted in each provider level report but only once on the statewide report.

Source: Alcohol Drug Management Information System ADMIS CC 08/09/2019

## Drug and Alcohol Safety Education Program (DASEP) Statewide Services for June 2019

AREA	Provider	*Screened	total SFY to date	** Educated	total SFY to date	*** <u>Fees</u>	total SFY to date
1	Ozark Guidance Center	291	3,154	109	928	19,075	173,265
2	Counseling Associates	15	234	15	112	2,250	19,275
3	Mid-South Health	148	2,019	108	1,778	18,350	228,225
4	W Ark Counseling	109	1152	47	538	8,875	110,625
5	Quapaw House	134	1,634	52	974	8,775	157,600
6	Delta Counseling	91	987	28	344	4,500	89,350
7	SW Ark Counseling	96	1,006	47	483	8,400	83,150
8	Family Services	175	2157	93	1089	16,100	194,475
	statewide Totals:	1059	12343	499	6246	86325	1055965

\*A Pre-Sentence Screening Report (PSSR) is provided for each individual screened onsite to each of 161 District Courts statewide. A small number of the screenings are provided onsite in Circuit Court. \*\*Those educated this month were screened in prior months/years. 20% (average) of the offenders screened statewide are recommended for Treatment and may seek services outside of DASEP education. \*\*\*Fees are collected by the Providers for enrollment in DASEP education and remitted each month to DHS.



#### I. Substance Abuse Block Grant

#### A. Substance Abuse Prevention Block Grant – July 2019

UA Little Rock/MidSOUTH continues to work with the following subcontractors: Arkansas Foundation for Medical Care (AFMC), Arkansas Department of Health, and International Surveys Association d.b.a Pride Survey as well as the following agencies that hold the Regional Prevention Provider contracts:

Region 1 – Quapaw House, Inc.

- Region 2 North Arkansas Partnership for Health Education
- Region 3 Quapaw House, Inc.
- Region 4 Crowley's Ridge Developmental Council
- Region 5 Harbor House
- Region 6 Conway County Community Service
- Region 7 Crowley's Ridge Development Council
- Region 8 Proposals from RFP under review
- Region 9 Family Service Agency
- Region 10 Harbor House
- Region 11 Harbor House
- Region 12 Community Empowerment Council
- Region 13 Phoenix Youth and Family Services

St. Vincent CHI (Region 8) has informed MidSOUTH that they will not be completing a CAP for next year as they do not wish to continue to contract after June 30, 2019. MidSOUTH developed an RFP for Region 8 that was posted in July and responses are currently under review. All other RPP contracts were approved for the 2019-20 fiscal year at the June 2019 Legislative meeting.

#### B. Regional Prevention Providers (RPP)

The RPPs reported providing the following prevention activities in June 2019: Information Dissemination: 122,720 Education: 1,637 Community Based Process: 40,186 Environmental: 1,357,961 Alternatives: 2 Problem Identification: 5 Section 1926 Tobacco: 15

#### Total: 1,522,526

#### C. Regional Prevention Providers (RPP) Technical Assistance

Darla Kelsay, Chuks Odor, Stephen McElroy, Tiffani McAdoo, and Rosalie Shahan, continue to provide ongoing technical assistance for reports, invoices, budgets, and the WITS system to all RPPs in May.

Some of the specific support provided to the Regions include the following.



#### D. Online Substance Abuse Prevention Training

MidSOUTH updated the online Substance Abuse Prevention Training and the changes were uploaded in June. The following are numbers of people who completed the Online Substance Abuse Prevention Training for June 2019:

Prescription Drug Misuse and Abuse – 12 completions Heroin, Cocaine and Other Drugs – 11 completions Marijuana and Other Drugs – 13 completions Tobacco – 13 completions Alcohol – 19 completions Substance Abuse and the Military – 16 completions

For the month of June, a total of twenty-one (21) people completed the training. This represents a total of 2,605 (completion of any section) and represents approximately 883 different individuals since the trainings went live on July 25, 2017.



#### II. Partnership for Success Grant

- The funding for this youth prevention grant was received by the state of Arkansas on September 1, 2018. The contract was received by UA Little Rock and was signed by UA Little Rock on January 16, 2019. UA Little Rock received its invoice to begin billing from the DAABHS on March 1, 2019.
- The Partnership for Success Prevention Specialist, Mallory Visser, began working at MidSOUTH on May 16, 2019.
- A Request for Proposal (RFP) was created for the thirteen (13) Regional Lead Agencies that will provide the Partnership for Success activities in each of the thirteen (13) regions in Arkansas. The RFP was posted in early April. A list of questions submitted by potential applicants was provided to MidSOUTH by UA Little Rock Procurement and the PFS team assembled to answer each of the questions and return the answers to Procurement for the potential applicants. The deadline for submissions was May 2, 2019. The proposals were evaluated on May 10, 2019 and the following applicants were selected:

Region 1: Northwest Arkansas Tobacco and Drug Free Coalition Region 2: No award – the RFP will be re-posted for Region 2. Region 3: Crowley's Ridge Development Council Region 4: Crowley's Ridge Development Council Region 5: Harbor House, Inc. Region 6: Conway County Community Service, Inc. Region 7: Crowley's Ridge Development Council Region 8: Ouachita Children's Center, Inc. Region 9: Women's Council on African American Affairs Region 10: Harbor House, Inc. Region 11: Harbor House, Inc. Region 12: Community Empowerment Council, Inc. Region 13: Phoenix Youth and Family

For the PFS grant in July:

- MidSOUTH has developed contracts for the Regional Lead Agencies (RLA) that will be reviewed at the August Legislative meeting.
- Each RLA has hired and/or identified a Regional Lead Representative (RLP) member to attend the Community Toolbox Training that will be held August 5-8, 2019 at DeGray Lake in Bismark.
- MidSOUTH created a Regional Lead Agency Handbook as well as sample forms and guidelines for various procedures.
- The RLAs are planning Kick-Off events for the PFS in their Region. MidSOUTH is providing guidance and created a form for the RLAs to complete which includes a summary of any event planned. Approval from MidSOUTH is required.
- The CFO of each RLA were contacted and invited to attend the orientation to be held on August 5, 2019. Information on the invoicing procedure for August and September was provided.
- Final planning is complete for MidSOUTH to host a CADCA Boot Camp for the PFS partners on September 9-11, 2019.

- Regular meetings with DAABHS occurred in July to discuss the timeline and projects necessary to continue building capacity. Meetings were held on July 3, 2019, July 10, 2019, and July 31, 2019.
- A SAVE AR Future strategic planning meeting was held on July 18, 2019.
- MidSOUTH staff attended the Coordinating Council meeting on July 25, 2019 and the Discretionary meeting on July 30, 2019.
- MidSOUTH is in the process of contracting with an agency for the SEOW.
- MidSOUTH and DAABHS worked with TEAM SI to develop a new statewide campaign. A logo was created and TEAM SI is developing a tool kit with billboards, social media messages, and radio advertisements. The campaign addresses underage drinking and marijuana use for the target population of youth ages nine (9) to twenty (20). See new logo in attachments.
- MidSOUTH collaborated with SARF, a drug and HIV prevention program of UAMS.
- MidSOUTH also met with Denise Donnell of HRC to discuss collaboration of LGBTQI issues and training of prevention professionals.
- MidSOUTH is collaborating with the Community Health Centers for Arkansas to roll out an Underage Drinking and Marijuana Awareness campaign at the community level in all areas served by community health centers.

#### Prevention Trainings

- MidSOUTH continues to build capacity to provide the activities identified in the grant by attending faculty development conferences and a national conference.
- SAPST training was held July 22, 25, 2019. There were seven (7) people in attendance including the new MidSOUTH Prevention Specialist.
- MidSOUTH is in the process of planning the following trainings:

Training	Location	Date
Community Toolbox Training – Part 1	DeGray Lake, Bismark, AR	August 5-8, 2019
Community Toolbox Training – Part 2	Little Rock	August 19-21, 2019
Mini CADCA	Little Rock	September 9-11,
		2019
Say it Straight	Jonesboro	September, 2019



#### III. Prescription Drug Overdose Grant – UA Little Rock/MidSOUTH

In the month of July, UA Little Rock/MidSOUTH provided the following services:

- Planned for submission of contract for Legislative review.
- Developed bid specifications and processed bid for order of Take Back Boxes.
- Communicated with members of the community who have requested Take Back Boxes.
- Completed order for Drug Disposal Bags.
- Met with UAMS continuing education department to talk to physician clinic about Take Back Boxes and Drug Disposal Bags. The goal is to get Boxes and Bags in these primary care clinics.
- Participated in conference calls about bringing opioid technical assistance training to Arkansas this is planned for September.
- Participated on calls with Federal Project Officer.
- Managed data contract with AFMC.

In the month of July, AFMC (the evaluator for the grant) provided the following services:

- Internal team meetings to discuss the PDO projects were held throughout the month (July 1, 2019, July 8, 2019, July 15, 2019, July 22, 2019, and July 29, 2019).
- Submitted Updates on the Naloxone Reporting Tool to DAABHS and CJI on the first of each week.
- Attended the AADA Coordinating Council Meeting on July 25<sup>th</sup>
- Collected data for the Needs Assessment

#### IV. Prescription Drug Overdose Grant

#### Naloxone Saves

There was a naloxone administration reported in Scott County by Mansfield Police on 7/24/19. There was a naloxone administration in Crawford County by Mulberry Police Department on 7/28/19.

#### Naloxone Training

After conducting a "buy-in" meeting with first responder agency heads in each community, Dr. May works closely with them to develop their model naloxone administration policy and medical director MOU. During this reporting period, the CJI Director continues to work with Boone, Craighead and Saline Counties to assist them in submitting a Letter of Agreement so they can begin training and to finalize their agency policy and MOU. The following agencies have worked with Dr. May to submit Letters of Agreement and/or were approved for online training.

#### Boone:

- 1. Alpena Volunteer Fire Department
- 2. Bergman Volunteer Fire Department
- 3. Harmon Volunteer Fire Department
- 4. Harrison Fire Department
- 5. Northark Police Department
- 6. Hill Top Fire Department
- 7. Zinc Volunteer Fire Department

#### Craighead:

- 1. Bay Police Department
- 2. Craighead County Sheriff's Office

#### Saline:

- 1. Benton Police Department
- 2. Bryant Fire Department
- 3. Bryant Police Department
- 4. Collegeville Fire Department
- 5. Paron Volunteer Fire Association
- 6. Saline County Sheriff's Office
- 7. Turtle Creek Fire Department

#### **Online Training Class Completion**

Craighead County (6/28-7/9/2019)

• Craighead County Sheriff's Office (22)

Craighead County (7/10-23/2019)

• Craighead County Sheriff's Office (5)

Saline County (6/28-7/9/2019)

1. Turtle Creek Fire Department (1)

PDO Total trained: 28

PDO Total trained to date: 826





#### V. State Targeted Response to Opioid Crisis (STR) – UA Little Rock/MidSOUTH

For July, UA Little Rock/MidSOUTH reports the following:

#### Peer Recovery Support Specialist (PRSS) Training

#### **PRSS Core Training**

The next Peer Recovery Support Specialist core training will be held August 5-9, 2019 at the Marriott Hotel in downtown Little Rock. This training is in conjunction with the Arkansas Behavioral Health Institute, which is August 5-7, 2019, at the Marriott Hotel and the Statehouse Convention Center.

The trainers are:

- Monte Payne, Better Community Developers
- Tojuana Greenlaw, Quality Living Center

As of July 31, 2019, the approved attendees are:

- 1. Randy Adams
- 2. Kenneth Arnold
- 3. Tara Bennett
- 4. Barbara Bridges
- 5. Kyle Brewer
- 6. John Campion
- 7. Myriam Carter
- 8. Alex Greene
- 9. Jayme Hayes
- 10. Greg Hogan
- 11. Susan Hughes
- 12. Laurie Johnson
- 13. Randall Keeling
- 14. William Kuns
- 15. Amy Long
- 16. LaToya Mouton
- 17. Samuel Mullinax
- 18. Clint Oswald
- 19. Jimmy Skelton
- 20. Sherita Smith
- 21. Brenda Stringfellow
- 22. Linda Swigart
- 23. Kennedy Verbeck
- 24. Amanda Wheeler
- 25. Daniel Worthing
- 26. Maude Yarbo-Pierce



#### **PRSS Core Training of Trainers**

The PRSS Core Training of Trainers will be August 14-16, 2019 at the Holiday Inn Airport in Little Rock. Attendees will be from the peers who have completed the PRSS Core Training and preferably those who work with the DAABHS-funded substance abuse treatment provider agencies.

The trainers are:

- Carlotta Powell, Southwest Arkansas Community Mental Health Center
- Bonnie Stribling, Birch Tree Communities

As of July 31, 2019, the approved attendees are:

- 1. Arnitra Acker
- 2. Teresa Apple
- 3. Loren Beck
- 4. Myriam Carter
- 5. Wade Carter
- 6. Casey Copeland
- 7. Misty Evans
- 8. Ashley LaHue
- 9. Jacquelyn Livesay
- 10. Lisa Ray
- 11. Judy Weaver

#### Peer Recovery Conference

The Arkansas First Annual Region VI Peer Recovery Conference will be held September 10-12, 2019 in Little Rock. MidSOUTH is working with the Peer Conference Planning Committee on setting up the conference. Topics that have been discussed are speakers, exhibit area, banquet, registration, conference giveaways, and other conference information.



#### VI. State Opioid Response (SOR)

#### SOR Counties (Pulaski and State Agencies)

#### Pulaski County Kickoff in Jacksonville, AR

The Pulaski County Kickoff in Jacksonville was held on Wednesday, July 24<sup>th</sup> at 5:30 p.m. at the Jacksonville Community Center. CJI staff worked closely with Sharise Holland, Little Rock Air Force Base (LRAFB), to develop and promote this event. There were 39 participants in attendance including Jacksonville Police Chief John Franklin. Speakers for the event were Dr. Brent Herring of Cooper Family Dentistry and Krissy Stephens, Phillip Stephens, and Nancy Sims of Celebrate Recovery at McArthur Assembly of God.

An announcement for the kickoff was placed in The Leader, a local newspaper covering North Pulaski, Lonoke and White Counties, on Sunday, July 21<sup>st</sup>. The paper ran a full-page article about the event on July 27 2019.

#### Naloxone Training:

The CJI Director and Drug Director continue to reach out to agency heads in program counties to discuss the naloxone program, policy and medical memorandums of understanding to obtain buy in for participation. Dr. May worked individually with each agency to assist them in preparing and submitting their Letter of Agreement, agency policy and medical director MOU.

The following agencies have worked with Dr. May to submit Letters of Agreement and/or were approved for online training:

- 1. Cammack Village Police Dept.
- 2. Jacksonville Police Dept.
- 3. Little Rock Police Dept.
- 4. Maumelle Police Dept.
- 5. Pulaski County Sheriff's Office
- 6. West Pulaski Fire Dept.
- 7. West Pulaski Volunteer Fire Dept.

#### State Agency:

Dr. May continues to work with the Arkansas Department of Education (ADE) to developed MOUs between CJI and ADE for the purpose of making naloxone administration training and kits available to school nurses. To date, approximately 279 nurses have completed the requirements of the Arkansas Prescription Drug and Opioid Overdose online training for nurses. Below are school districts whose nurses were trained in July:

#### SOR Online Training Class Completion

#### Pulaski County

- 1. Little Rock Police Department 6/28-7/9/2019 (8)
- 2. Little Rock Police Department 7/10-23/2019 (17)



Arkansas Community Correction 6/28-7/9/2019 (1)

1. West Memphis (1)

Arkansas Community Correction 7/10-23/2019 (1)

1. Helena (1)

#### <u>School Districts – Nurses</u> (6/28-7/9/2019) (25):

- 1. Beebe School District (2)
- 2. Bentonville School District (1)
- 3. Bryant School District (1)
- 4. Buffalo Island Central (1)
- 5. Cabot School District (2)
- 6. Conway School District ( 1)
- 7. Harrison School District (1)
- 8. Highland School District (1)
- 9. Little Rock School District (4)
- 10. Melbourne School District (2)
- 11. Nettleton School District (1)
- 12. Nevada School District (1)
- 13. Pottsville School District
- 14. Prairie Grove School District (1)
- 15. Rivercrest School District (1)
- 16. Stuttgart School Districts (1)
- 17. Westside Consolidated School District (2)

(1)

1)

School Districts - Nurses (7/10-23/2019) (32):

- 1. Batesville School District (1)
- 2. Bryant School District (2)
- 3. Cabot School District (1)
- 4. Clarksville School District (1)
- 5. Conway School District ( 1)
- 6. Decatur School District (
- 7. Drew Central School District (1)
- 8. England School District (2)
- 9. eStem Public Charter Schools (2)
- 10. Farmington School District (1)
- 11. Gurdon School District (1)
- 12. Hot Springs School District (1)
- 13. Jonesboro School District (1)
- 14. Little Rock School District (3)
- 15. Mount Ida School District (1)
- 16. Prairie Grove School District (1)



- 17. Prescott School District (1)
- 18. Pulaski County Special School District (3)
- 19. Riverview School District (1)
- 20. Rogers School District (2)
- 21. Shirley School District (1)
- 22. Springdale School District (2)
- 23. Valley View School District (1)

TOTAL NURSES TRAINED: 57



#### VII. State Opioid Response (SOR) – UAMS

#### Events:

RIOA staff has plans to view the 3-hour virtual seminar that was initially offered on June 19<sup>th</sup> on HIPAA vs. SAMHSA 42 CFR: Managing Disclosures when Substance Use Disorders are involved. DAABHS team is welcome to come to RIOA and view as well.

#### **General**

Position posted for Nurse Educator/Activities Director. This position will assist in opioid pain medication classes and other activities/events

#### Faith-Based Network

Dr. Gohar Azhar and Regina Gibson will meet with Dr. Keneshia Bryant-Moore (UAMS COPH) to discuss how we can disseminate opioid education materials within the faith-based network. Meeting is August 7<sup>th</sup>.

#### **Opioid Promotional Materials**

Now available for distribution. Of the items listed below, the Senior Expo will receive 1200 of each, COAs 700 of each, Affiliated Nursing Homes 500 of each, GLTC 150 of each & DAABHS 1000 of each.

- OPAL Bookmark
- > Opioid Use Disorder (OUD) information Card
- > Understanding Opioid Pain Medications Information for Patients and Family Caregivers

#### **Conferences**

Gerontological Society of America (GSA) conference November 13 – preparing several abstracts for submission - Dementia, Nutrition & Opioid QI.

#### Mobile Tablets

Received 55 of 100 mobile tablets. Remainder (45) are in process

#### Take-Back Bins

• Received additional information on the Drug Take Back bins used by UALR MidSouth. The information will be forwarded to the UAMS Centers on Aging.

#### <u>Budget</u>

- 2019 SOR June 2019 Expenses: <u>\$32,222.12</u>
- 2019 SOR Expenses Year-to-date: <u>\$91,966.26</u>

July 2019 SOR invoice is being generated and will be submitted for processing



**Opioid protocol under review still** – anticipate review to be completed this week, after which will begin scheduling classes on pain medications for mature adults.

#### Important Dates to Remember:

**September 10, 2019: Dr. Jacob Painter** to speak on the <u>Landscape of Policy and Opioids</u> at Geriatric Grand Rounds Tuesday, Jo Ellen Ford Auditorium, RIOA UAMS Campus

2019 Senior Expo: September 14, 2019, 9:00 am - 2:00 pm

Statehouse Convention Center - 1200 seniors anticipated to attend

**20th Annual Geriatrics Long Term Care Update (GLTC)** (CME course) at the UAMS Reynolds Institute on Aging:

September 19 – 21, 2019

- OPAL staff will man two booths
- Publications, Opioid Educational Materials, & Handouts. An Opioid Prevention for Aging a& Longevity (O.P.A.L.) banner will be over the display and we will also display a vertical banner and tablecloth
- Aging Long, Aging Strong (A.L.A.S.) How Strong are You? = will offer grip strength determinations

MADD VIP REPORT JULY 2019														
Campaign	Facilitator	Place	Date	Time	# of classes	Campaign Status	Guest	Number of Attendees	Expected Attendees	Attendance Variance	Total Revenue	Expected Revenue	Revenue Variance	Narrative
Arkansas														
Community														
Correction	Varies	ACC	7/1/2019	Varies	5	Completed		21	0	21	210	0	210	No issues
		Hot Springs												
Garland-Arkansas -	Yolanda Holmes	Nat'l Park College	7/9/2019	10:00 a.m.	1	Completed		53	65	-12	576	650	-74	No issues
Columbia-Arkansas	Carol Wilson	Life Saver 1005 N. Jackson, Mgnolia, AR	7/10/2019			Completed		7	25	-18	90	250	-160	No issues
		Parker Park Community Ctr.												
Craighead-Arkansas	Yolanda Holmes	Jonesboro, AR	7/10/2019	6:00 p.m.	1	Completed		59	75	-16	721	750	-29	No issues
		Conway, AR								_			_	
Faulkner-Arkansas	Yolanda Holmes	Public Library	7/11/2019	6:00 p.m.	1	Completed		56	65	-9	643	650	-7	No issues
		CAC Library												
Pulaski-Arkansas	Yolanda Holmes	LR, AR	7/11/2019	11:00 a.m.	1	Completed		75	100	-25	861	1000	-139	No issues
Union-Arkansas	Shanelle Robbins	Union Co. Library 200 E. Barton El Dorado, AR	7/16/2019	6:00 p.m.	1	Completed		21	25	-4	250	250	0	No issues
Independence-	Shanche Robbild	Batesville, AR.	110/2019	0.00 p.m.	-	Completeu					200	200	0	110 135003
Arkansas	Sunnie Martin	Dist. Court	7/18/2019	6:00 p.m.	1	Completed		31	16	15	380	160	220	No issues
		3005 E. 39th		0.00 pass										
Miller-Arkansas	Carol Wilson	Texarkana, AR	7/18/2019	6:00 p.m.	1	Completed		22	40	-18	250	400	-150	No issues
Benton County-		Rogers Public												
Arkansas	Debi Barnes	Library	7/19/2019	11:00 a.m.	1	Completed		87	120	-33	1071	1200	-129	No issues
Benton County-		Rogers Public												
Arkansas	Debi Barnes	Library	7/19/2019	1:00 p.m.	1	Completed		56	120	-64	742	1200	-458	No issues
	Michelle Cutrer-	Community Bible Church 9201 Dallas Ft.						_						
Sebastian County	Boggess	Smith, AR	7/20/2019	9:30 a.m.	1	Completed		70	100	-30	907	1000	-93	No issues
		549 E. Main St.		1	l	1	Trooper		1					
****	a	District Court	F/20/2010				(ASP) David							
White-Arkansas	Sunnie Martin	Batesville AR.	7/20/2019	9:30 a.m.	1	Completed	Jones	27	35	-8	316	350	-34	No issues
1-60 Aul	Valanda Walawa	District Court 223 E. 3rd Pine	7/22/2010	2.00						15	277	100	122	
Jefferson-Arkansas	Yolanda Holmes	Bluff, AR	//23/2019	3:00 p.m.	1	Completed		25	40	-15	277	400	-123	No issues
Pulaski-Arkansas	Yolanda Holmes	CAC Library LR, AR	7/25/2019	11:00 a.m.		Completed		64	100		731	1000		No issues
TOTALS					19		l	674.00	926.00	-252.00	\$ 8,025.00	\$ 9,260.00	\$(1,235.00)	

ARKANSAS


## A HEALTHY ME IS DRUG AND ALCOHOL FREE.

When you Rise Above Alcohol and Drugs, you expect more – achieve more – and accomplish more with your life. Better grades are within reach. Graduating on time, and going to work or to college doesn't have to just be a dream. You can make it happen when you realize that being drug and alcohol free is the way to be.

**Be R.A.A.D.** Rise Above Alcohol and Drugs



ALCOHOL & DRUGS



# ALCOHOL & DRUGS

SAPT Treatment	Budget	Obligation Description	Obligation Amounts	Payments Through June 2019	Utilization Rate
Treatment	11,308,157.50		7,885,779.20	1,018,726.80	
Trodition	11,000,107.00	Harbor House Inc.	998,816.00	998,816.00	100%
		NEARCMHC Mid-South Health Systems	1,471,582.00	1,213,124.50	82%
		Preferred Family Healthcare Decision Point	140,052.00	140,052.00	100%
		Ozark Guidance Center	1,008,911.54	445,057.90	44%
		Preferred Family Healthcare Health Resources	177,500.00	177,500.00	100%
		Counseling Associates Inc	270,071.66	13,640.30	5%
		Quapaw House Inc.	998,818.00	996,728.83	100%
		Recovery Centers of Arkansas	998,818.00	977,401.13	93%
		Southwest Ar Counseling & Mental Health	822,392.00	706,897.05	70%
		10th District Substance Abuse Program	998,818.00	998,818.00	100%
		5	,	,	
Treatment Other	1,248,368.00		1,248,368.00	1,114,258.38	58%
		Quapaw House Medical Detox and CORT	1,020,000.00	1,020,000.00	100%
		UALR Mid-South Center	100,000.00	94,258.38	94%
		UAMS Methadone	100,000.00	-	0%
		Department of Community Corrections	28,368.00	-	0%
Totals	12,682,849.50		#REF!	2,153,066.56	#REF!

#### DAABHS Substance Abuse Treatment Utilization Report- Jur

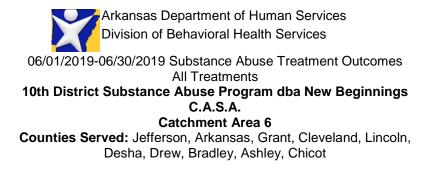
SAPT Treatment	Budget	Obligation Description	Obligation Amounts
STR	11 209 157 50		1 692 054 00
	11,308,157.50	Harbor House Inc.	1,682,054.00 210,256.75
		NEARCMHC Mid-South Health Systems	297,863.74
		Preferred Family Healthcare Decision Point	35,042.80
		Ozark Guidance Center	219,017.43
		Preferred Family Healthcare Health Resources	35,042.80
		Counseling Associates Inc	43,803.48
		Quapaw House Inc.	210,256.75
		Recovery Centers of Arkansas	210,256.75
		Southwest Ar Counseling & Mental Health	210,256.75
		10th District Substance Abuse Program	210,256.75
			210,200.75
SOR	1,508,471.00		1,336,000.00
		Harbor House Inc.	167,000.00
		NEARCMHC	167,000.00
		Quapaw House Inc	167,000.00
		Tenth District Substance Abuse Program	167,000.00
		Natural State Recovery Center	167,000.00
		Southwest Arkansas Counseling & MHC	12,805.45
		Ozark Guidance Center	167,000.00
		Counseling Associates Inc.	167,000.00
		United Methodist Children's Home Arkansas Cares	154,194.55
			·
Totals	12,942,952.50		#REF!

#### าe 2019

Payments Through June 2019	Utilization Rate
000 407 55	
230,167.55	4.000/
210,256.75	100%
136,757.45	46% 100%
35,042.80 83,600.19	38%
35,042.80	100%
21,495.00	49%
21,495.00	100%
163,601.17	93%
40,550.32	70%
137,196.99	65%
137,190.99	00%
561,127.54	58%
167,000.00	100%
32,205.95	19%
107,984.05	65%
52,892.39	32%
182,102.13	109%
12,805.45	100%
-	0%
6,137.57	4%
-	0%
	0,0
811,376.47	#REF!

DAABHS Substance Abuse	Treatment Utilization	ReportJune 2019
------------------------	-----------------------	-----------------

DASEP	Budget	Obligation Description	Obligation Amounts	Payments Through June 2019	Utilization Rate
Programs	2,265,724.80		2,265,724.80	2,211,121.08	
		Preferred Family Healthcare Decision Point	45,557.34	45,557.34	100%
		Ozark Guidance Center	291,706.66	291,706.00	100%
		Preferred Family Healthcare Health Resources	47,940.00	47,940.00	100%
		Counseling Associates Inc	63,920.00	46,084.13	72%
		NEARCMHC Mid-South Health Systems	399,245.00	387,789.91	97%
		Western Arkansas Counseling	233,511.00	223,511.00	96%
		Quapaw House, Inc.	352,687.80	352,687.80	100%
		Delta Counseling Associates	222,642.00	222,635.68	100%
		Southwest Ar Counseling	250,000.00	243,937.81	98%
		Family Service Agency	358,515.00	349,271.41	97%
Totals	2,265,724.80		#REF!	#REF!	#REF!



## **ADMISSIONS DATA**

Admissions Count						
Adult Admissions	42					
Adolescent Admissions (Under 18)	3					
Total Admissions	45					
Pregnant Admissions (# included in Adult Admissions)	2					
Treatment Admissions Measurements		Count	%			
Without prior substance abuse treatment		28	62%			
Employed at admission (full time and part time)		3	7%			
Educational or skill development program at admission			2%			
Homeless at admission		1	2%			
No substance use during month prior to admission (primary problem)			33%			
Arrested within the past 30 days prior to admission		2	4%			
Attended social support program (w/ in past 30 days) at ac	dmission	6	13%			
Top primary substance used		Methamphetamine (20)				
		Alcohol (7)				
		Marijuana/Hashish (6)				
Admissions Counts	s by Initial Prog	ram				
Observational Detox		0	0%			
Medical Detox		0	0%			
Residential		25	56%			
JDC Residential		0	0%			

0

3

0

16

0%

7%

0%

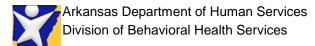
36%

Outpatient

Adolescent Residential

Specialized Women Services (SWS)

Women entering SWS with their children (included in SWS count)



06/01/2019-06/30/2019 Substance Abuse Treatment Outcomes

All Treatments

10th District Substance Abuse Program dba New Beginnings

#### C.A.S.A.

Catchment Area 6 Counties Served: Jefferson, Arkansas, Grant, Cleveland, Lincoln, Desha, Drew, Bradley, Ashley, Chicot

JDC Outpatient	1	2%	
Day Treatment (Partial Day)	0	0%	

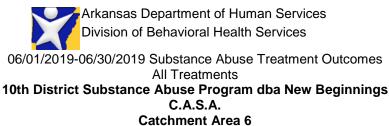
#### **Detoxification Admissions Outcomes**

## Count of Detox admissions which transitioned to another treatment modality, remained in Detox, or exited from Detox and did not seek further treatment

Total Detox Admissions	0		
Transitioned to Residential	0	0	
Transitioned to Outpatient	0	0	
Transitioned to Day Treatment (Partial Day)	0	0	
Remained in Detox	0	0	
Did not seek further treatment exited from Detox	0	0	
Other	0	0N	

## **DISCHARGE DATA**

Treatment Discharge Measurements						
Total program discharges	30					
Reason for discharge	Count	%				
Completed treatment w/no use	9	30%				
Client died	0	0%				
Client left against professional advice	11	37%				
Discharged for noncompliance with program rules - program decision	5	17%				
Incarcerated	1	3%				
Referred outside this program	2	7%				
Transferred to a non-ADMIS program or facility	2	7%				
Transferred to another program or facility - ADMIS	0	0%				
Treatment completed but still some alcohol and/or drug use	0	0%				
Unknown	0	0%				



Counties Served: Jefferson, Arkansas, Grant, Cleveland, Lincoln, Desha, Drew, Bradley, Ashley, Chicot

Total Program Discharges 30	National Outcome Meas for Current Discharge			
	At Admission <sup>b</sup>		At Disch	narge
	Count	%	Count	%
Employed at admission and discharge (full time and part time)	1	3%	1	3%
Educational or skill development program at admission and discharge	1	3%	2	7%
Homeless at admission and discharge	1	3%	1	3%
No drug use during month prior to admission and discharge (primary problem)	4	13%	14	47%
Arrested in the past 30 days prior to admission and discharge	2	7%	0	0%
Attended social support program (w/ in past 30 days) at admission and discharge	3	10%	28	93%

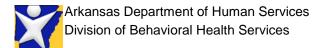
Subcontractor(s) - Southeast Arkansas Behavioral Healthcare, Ozark Mountain Alcohol Residential Treatment, Better Community Development, Inc. and Jefferson Comprehensive Counseling Associates, Quapaw House

<sup>a</sup>National Outcome Measures - A measurement used by Substance Abuse and Mental Health Services Administration (SAMHSA) are composed of domains, outcomes, and measures determine to see whether the expected outcome was achieved.

<sup>b</sup>The Admissions data are for all the current discharges clients.

Source: Alcohol Drug Management Information System (ADMIS)

CC ADMIS 8/9/2019



All Treatments

## HARBOR HOUSE, INC. OF FORT SMITH

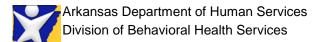
Catchment Area 4

Counties Served: Crawford, Franklin, Sebastian, Logan, Scott, Polk

# **ADMISSIONS DATA**

Admissions Count					
Adult Admissions	18				
Adolescent Admissions (Under 18)	0				
Total Admissions	18				
Pregnant Admissions (# included in Adult Admissions)	0				
<b>Treatment Admissions Measurements</b>		Count	%		
Without prior substance abuse treatment		12	67%		
Employed at admission (full time and part time)		2	11%		
Educational or skill development program at admission		0	0%		
Homeless at admission		5	28%		
No substance use during month prior to admission (primar	ry problem)	4	22%		
Arrested within the past 30 days prior to admission	Arrested within the past 30 days prior to admission		39%		
Attended social support program (w/ in past 30 days) at admission		1	6%		
Top primary substance used		Alcohol (7)			
		Methamphe	etamine	e (4)	
		Amphetamines (2)			
		Marijuana/Hashish (2)			
Admissions Counts	s by Initial Prog	ram			
Observational Detox		0	0%		
Medical Detox		0	0%		
Residential		8	44%		
JDC Residential		0	0%		
Adolescent Residential		0	0%		
Specialized Women Services (SWS)		0	0%		
Women entering SWS with their children (included	in SWS count)	0	0%		
Outpatient		10	56%		
JDC Outpatient		0	0%		

8/9/2019 8:51:16 AM



All Treatments

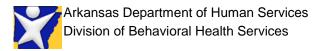
### HARBOR HOUSE, INC. OF FORT SMITH

Catchment Area 4

Counties Served: Crawford, Franklin, Sebastian, Logan, Scott, Polk

Day Treatment (Partial Day)	0	0%					
Detoxification Admissions Outcomes							
Count of Detox admissions which transitioned to another treatment modality, remained in Detox, or exited from Detox and did not seek further treatment							
Total Detox Admissions	0						
Transitioned to Residential	0	0					
Transitioned to Outpatient	0	0					
Transitioned to Day Treatment (Partial Day)	0	0					
Remained in Detox	0	0					
Did not seek further treatment exited from Detox	0	0					
Other	0	0					

Treatment Discharge Measurements				
Total program discharges	10			
Reason for discharge	Count	%		
Completed treatment w/no use	4	40%		
Client died	0	0%		
Client left against professional advice	6	60%		
Discharged for noncompliance with program rules – program decision	0	0%		
Incarcerated	0	0%		
Referred outside this program	0	0%		
Transferred to a non-ADMIS program or facility	0	0%		
Transferred to another program or facility – ADMIS	0	0%		
Treatment completed but still some alcohol and/or drug use	0	0%		
Unknown	0	0%		



#### 06/01/2019-06/30/2019 Substance Abuse Treatment Outcomes All Treatments HARBOR HOUSE, INC. OF FORT SMITH

#### Catchment Area 4

Counties Served: Crawford, Franklin, Sebastian, Logan, Scott, Polk

Total Program Discharges 10	National Outcome Measu for Current Discharges <sup>a</sup>			
	At Admission <sup>b</sup> At Discha		narge	
	Count	%	Count	%
Employed at admission and discharge (full time and part time)	0	0%	0	0%
Educational or skill development program at admission and discharge	0	0%	1	10%
Homeless at admission and discharge	2	20%	0	0%
No drug use during month prior to admission and discharge (primary problem)	1	10%	5	50%
Arrested in the past 30 days prior to admission and discharge	4	40%	0	0%
Attended social support program (w/ in past 30 days) at admission and discharge	1	10%	4	40%

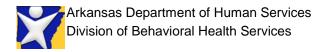
Subcontractors - Freedom House (ARVAC)

National Outcome Measures - A measurement used by Substance Abuse and Mental Health Services Administration (SAMHSA) are composed of domains, outcomes, and measures determine to see whether the expected outcome was achieved.

b

The Admissions data are for all the current discharges clients.

Source: Alcohol Drug Management Information System (ADMIS)  $$\rm CC\ 8/9/2019$$ 



06/01/2019-06/30/2019 Substance Abuse Treatment Outcomes All Treatment

#### NORTHEAST ARKANSAS COMMUNITY MENTAL HEALTH CENTER/MID-SOUTH HEALTH SYSTEMS, INC. Catchment Area 3

Counties Served: Randolph, Clay, Greene, Lawrence, Craighead, Poinsett, Mississippi, Cross, Crittenden, St. Francis, Lee, Phillips, Monroe

# **ADMISSIONS DATA**

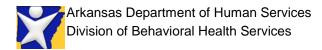
Admissions Count					
60					
0					
60					
2					
	Count	%			
	45	75%			
	13	22%			
	0	0%			
	13	22%			
y problem)	20	33%			
	12	20%			
Imission	17	28%			
	Methamphetamine (28)				
	Alcohol (19	)			
	Marijuana/	Hashish	ı (7)		
by Initial Prog	ram				
	4	7%			
	0	0%			
	25	42%			
	0	0%			
	0	0%			
	1				
	0	0%			
	60 0 2 2 y problem)	600606022Count45131313131313131311121112111211121112131415151617171718191910101011111213141515161717181919191010101112131415151617171819191910101011121314151617171819 <td>60         0         60         2         Count       %         45       75%         13       22%         13       22%         13       22%         13       22%         13       22%         13       22%         13       22%         13       22%         13       22%         13       22%         13       22%         13       22%         13       22%         13       22%         13       22%         13       22%         14       2%         15       Methamphtamine         Alcohol (19)       10         Marijuana/Hashish       10         5       42%         10       0%         12       25         4       1%         12       1%         13       1%         14       1%         15       1%         16       0         17       1%         16       1%         <td< td=""></td<></td>	60         0         60         2         Count       %         45       75%         13       22%         13       22%         13       22%         13       22%         13       22%         13       22%         13       22%         13       22%         13       22%         13       22%         13       22%         13       22%         13       22%         13       22%         13       22%         13       22%         14       2%         15       Methamphtamine         Alcohol (19)       10         Marijuana/Hashish       10         5       42%         10       0%         12       25         4       1%         12       1%         13       1%         14       1%         15       1%         16       0         17       1%         16       1% <td< td=""></td<>		

9

15%

Outpatient

8/9/2019 10:27:51 AM



All Treatment

#### NORTHEAST ARKANSAS COMMUNITY MENTAL HEALTH CENTER/MID-SOUTH HEALTH SYSTEMS, INC.

#### Catchment Area 3

Counties Served: Randolph, Clay, Greene, Lawrence, Craighead, Poinsett, Mississippi, Cross, Crittenden, St. Francis, Lee, Phillips, Monroe

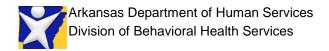
JDC Outpatient	0	0%	
Day Treatment (Partial Day)	22	37%	

### **Detoxification Admissions Outcomes**

Count of Detox admissions which transitioned to another treatment modality, remained in Detox, or exited from Detox and did not seek further treatment

Total Detox Admissions	4		
Transitioned to Residential	3	75%	
Transitioned to Outpatient	0	0%	
Transitioned to Day Treatment (Partial Day)	1	25%	
Remained in Detox	0	0%	
Did not seek further treatment exited from Detox	0	0%	
Other	0	0%	

Treatment Discharge Measurements				
Total program discharges	31			
Reason for discharge	Count	%		
Completed treatment w/no use	21	68%		
Client died	0	0%		
Client left against professional advice	4	13%		
Discharged for noncompliance with program rules - program decision	1	3%		
Incarcerated	0	0%		
Referred outside this program	3	10%		
Transferred to a non-ADMIS program or facility	0	0%		
Transferred to another program or facility - ADMIS	1	3%		
Treatment completed but still some alcohol and/or drug use	1	3%		
Unknown	0	0%		



All Treatment

#### NORTHEAST ARKANSAS COMMUNITY MENTAL HEALTH CENTER/MID-SOUTH HEALTH SYSTEMS, INC.

**Catchment Area 3** 

Counties Served: Randolph, Clay, Greene, Lawrence, Craighead, Poinsett, Mississippi, Cross, Crittenden, St. Francis, Lee, Phillips, Monroe

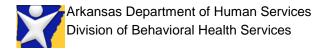
Total Program Discharges 31	National Outcome Measure for Current Discharges <sup>a</sup>				
	At Admi	At Admission <sup>b</sup>		At Discharge	
	Count	%	Count	%	
Employed at admission and discharge (full time and part time)	8	26%	8	26%	
Educational or skill development program at admission and discharge	0	0%	0	0%	
Homeless at admission and discharge	10	32%	4	13%	
No drug use during month prior to admission and discharge (primary problem)	2	6%	14	45%	
Arrested in the past 30 days prior to admission and discharge	6	19%	0	0%	
Attended social support program (w/ in past 30 days) at admission and discharge	4	13%	28	90%	

Subcontractor -Crowley's Ridge, United Methodist Children's Home, Inc., Quapaw House

aNational Outcome Measures - A measurement used by Substance Abuse and Mental Health Services Administration (SAMHSA) are composed of domains, outcomes, and measures determine to see whether the expected outcome was achieved.

<sup>b</sup>The Admissions data are for all the current discharges clients.

Source: Alcohol Drug Management Information System (ADMIS) CC 08/06/2019



All Treatments

NORTHEAST ARKANSAS COMMUNITY MENTAL HEALTH

CENTER/MID-SOUTH HEALTH SYSTEMS, INC.

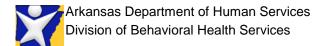
Catchment Area 2

Counties Served: Fulton, Independence, Izard, Jackson, Sharp, White, Woodruff

# **ADMISSIONS DATA**

Admissions Count					
Adult Admissions	25				
Adolescent Admissions (Under 18)	2				
Total Admissions	27				
Pregnant Admissions (# included in Adult Admissions)	0				
Treatment Admissions Measurements		Count	%		
Without prior substance abuse treatment		16	59%		
Employed at admission (full time and part time)		4	15%		
Educational or skill development program at admission		0	0%		
Homeless at admission		9	33%		
No substance use during month prior to admission (primar	y problem)	6	22%		
Arrested within the past 30 days prior to admission		7	26%		
Attended social support program (w/ in past 30 days) at admission		2	7%		
Top primary substance used					
Top primary substance used		Methamph	etamine	e (11)	
Top primary substance used		Methampho Marijuana/			
Top primary substance used		-			
Top primary substance used Admissions Counts	s by Initial Prog	Marijuana/I Alcohol (4)			
	s by Initial Prog	Marijuana/I Alcohol (4)			
Admissions Counts	s by Initial Prog	Marijuana/l Alcohol (4) ram	Hashish		
Admissions Counts Observational Detox	s by Initial Prog	Marijuana/l Alcohol (4) ram 0	Hashish		
Admissions Counts Observational Detox Medical Detox	s by Initial Prog	Marijuana/ Alcohol (4) ram 0 0	Hashish 0% 0%		
Admissions Counts Observational Detox Medical Detox Residential	s by Initial Prog	Marijuana/ Alcohol (4) ram 0 0 21	Hashish 0% 0% 78%		
Admissions Counts Observational Detox Medical Detox Residential JDC Residential	s by Initial Prog	Marijuana/ Alcohol (4) ram 0 0 21 0	Hashish 0% 0% 78% 0%		
Admissions Counts Observational Detox Medical Detox Residential JDC Residential Adolescent Residential		Marijuana/ Alcohol (4) ram 0 0 21 0 0 0 2	Hashish 0% 0% 78% 0% 0%		
Admissions Counts Observational Detox Medical Detox Residential JDC Residential Adolescent Residential Specialized Women Services (SWS)		Marijuana/ Alcohol (4) ram 0 0 21 0 0 0 2	Hashish 0% 0% 78% 0% 0% 7%		

8/9/2019 8:58:48 AM



All Treatments

## NORTHEAST ARKANSAS COMMUNITY MENTAL HEALTH

CENTER/MID-SOUTH HEALTH SYSTEMS, INC.

Catchment Area 2

Counties Served: Fulton, Independence, Izard, Jackson, Sharp, White,

Woodruff

Day Treatment (Partial Day)

0%

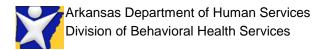
0

## **Detoxification Admissions Outcomes**

Count of Detox admissions which transitioned to another treatment modality, remained in Detox, or exited from Detox and did not seek further treatment

Total Detox Admissions	0		
Transitioned to Residential	0	0	
Transitioned to Outpatient	0	0	
Transitioned to Day Treatment (Partial Day)	0	0	
Remained in Detox	0	0	
Did not seek further treatment exited from Detox	0	0	
Other	0	0	

Treatment Discharge Measurements				
Total program discharges				
Reason for discharge	Count	%		
Completed treatment w/no use	14	67%		
Client died	0	0%		
Client left against professional advice	5	24%		
Discharged for noncompliance with program rules - program decision	0	0%		
Incarcerated	0	0%		
Referred outside this program	0	0%		
Transferred to a non-ADMIS program or facility	0	0%		
Transferred to another program or facility - ADMIS	1	5%		
Treatment completed but still some alcohol and/or drug use	0	0%		
Unknown	0	0%		



All Treatments

## NORTHEAST ARKANSAS COMMUNITY MENTAL HEALTH

CENTER/MID-SOUTH HEALTH SYSTEMS, INC.

Catchment Area 2

Counties Served: Fulton, Independence, Izard, Jackson, Sharp, White,

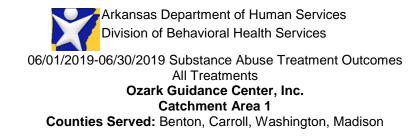
Woodruff

Total Program Discharges 21	Nationa for C					
	At Admis	At Admission <sup>b</sup>		mission <sup>b</sup> At Disc		narge
	Count	%	Count	%		
Employed at admission and discharge (full time and part time)	3	14%	3	14%		
Educational or skill development program at admission and discharge	0	0%	0	0%		
Homeless at admission and discharge	8	38%	1	5%		
No drug use during month prior to admission and discharge (primary problem)	2	10%	13	62%		
Arrested in the past 30 days prior to admission and discharge	6	29%	0	0%		
Attended social support program (w/ in past 30 days) at admission and discharge	1	5%	18	86%		

Subcontractor(s): Quapaw House, Inc.

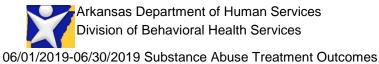
<sup>a</sup>National Outcome Measures - A measurement used by Substance Abuse and Mental Health Services Administration (SAMHSA) are composed of domains, outcomes, and measures determine to see whether the expected outcome was achieved. <sup>b</sup>The Admissions data are for all the current discharges clients.

> Source: Alcohol Drug Management Information System (ADMIS) CC 08/09/2019



# **ADMISSIONS DATA**

Admissions Count						
Adult Admissions	103					
Adolescent Admissions (Under 18)	0					
Total Admissions	103					
Pregnant Admissions (# included in Adult Admissions)	1					
Treatment Admissions Measurements		Count	%			
Without prior substance abuse treatment		102	99%			
Employed at admission (full time and part time)		13	13%			
Educational or skill development program at admission		0	0%			
Homeless at admission		32	31%			
No substance use during month prior to admission (primar	ry problem)	14	14%			
Arrested within the past 30 days prior to admission		10	10%			
ttended social support program (w/ in past 30 days) at admission		2 2%				
Top primary substance used		Alcohol (46)	)			
		Methamphetamine (20)				
		Other Opiates & Synths (14)				
Admissions Counts	s by Initial Prog	ram				
Observational Detox		0	0%			
Medical Detox		0	0%			
Residential		7	7%			
JDC Residential		0	0%			
Adolescent Residential		0	0%			
Specialized Women Services (SWS)		0	0%			
Women entering SWS with their children (included	in SWS count)	0	0%			
Outpatient		95	92%			
JDC Outpatient		1	1%			
Day Treatment (Partial Day)		0	0%			



All Treatments Ozark Guidance Center, Inc. Catchment Area 1

Counties Served: Benton, Carroll, Washington, Madison

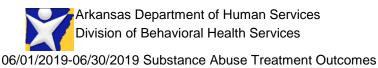
## **Detoxification Admissions Outcomes**

Count of Detox admissions which transitioned to another treatment modality, remained in Detox, or exited from Detox and did not seek further treatment

Total Detox Admissions	0		
Transitioned to Residential	0	0	
Transitioned to Outpatient	0	0	
Transitioned to Day Treatment (Partial Day)	0	0	
Remained in Detox	0	0	
Did not seek further treatment exited from Detox	0	0	
Other	0	0	

Treatment Discharge Measurements				
Total program discharges	56			
Reason for discharge	Count	%		
Completed treatment w/no use	7	13%		
Client died	0	0%		
Client left against professional advice	1	2%		
Discharged for noncompliance with program rules – program decision	1	2%		
Incarcerated	0	0%		
Referred outside this program	37	66%		
Transferred to a non-ADMIS program or facility	0	0%		
Transferred to another program or facility – ADMIS	5	9%		
Treatment completed but still some alcohol and/or drug use	0	0%		
Unknown	5	9%		

Total Program Discharges	56	National Outco for Current	ome Measures Dischargesª
		At Admission <sup>b</sup>	At Discharge



#### All Treatments Ozark Guidance Center, Inc.

#### Catchment Area 1

Counties Served: Benton, Carroll, Washington, Madison

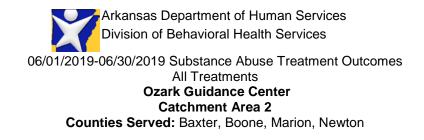
	Count	%	Count	%
Employed at admission and discharge (full time and part time)	3	5%	3	5%
Educational or skill development program at admission and discharge	0	0%	0	0%
Homeless at admission and discharge	27	48%	14	25%
No drug use during month prior to admission and discharge (primary problem)	6	11%	9	16%
Arrested in the past 30 days prior to admission and discharge	8	14%	0	0%
Attended social support program (w/ in past 30 days) at admission and discharge	2	4%	7	13%

Subcontractor(s): Harbor House, Inc., Quapaw House, Inc., Recovery Centers of Arkansas, United Methodist Children's Home, Inc.

<sup>a</sup>National Outcome Measures - A measurement used by Substance Abuse and Mental Health Services Administration (SAMHSA) are composed of domains, outcomes, and measures determine to see whether the expected outcome was achieved.

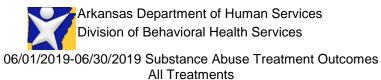
<sup>b</sup>The Admissions data are for all the current discharges clients.

Source: Alcohol Drug Management Information System (ADMIS) CC 08/09/2019



# **ADMISSIONS DATA**

Admissions Count					
Adult Admissions	3				
Adolescent Admissions (Under 18)	0				
Total Admissions	3				
Pregnant Admissions (# included in Adult Admissions)	0				
Treatment Admissions Measurements		Count	%		
Without prior substance abuse treatment		3	100%		
Employed at admission (full time and part time)		0	0%		
Educational or skill development program at admission		0	0%		
Homeless at admission		0	0%		
No substance use during month prior to admission (primar	y problem)	0	0%		
Arrested within the past 30 days prior to admission	ted within the past 30 days prior to admission				
Attended social support program (w/ in past 30 days) at ac	Imission	0 0%			
Top primary substance used		Alcohol (1)			
		Alconol (1)			
		Alconol (1) Amphetam	ines (1)		
		. ,		vnths(1)	
Admissions Counts	s by Initial Prog	Amphetam Other Opia		vnths(1)	
	s by Initial Prog	Amphetam Other Opia		nths(1)	
Admissions Counts	s by Initial Prog	Amphetam Other Opia	tes & Sy	vnths(1)	
Admissions Counts Observational Detox	s by Initial Prog	Amphetam Other Opia ram 0	tes & Sy 0%	vnths(1)	
Admissions Counts Observational Detox Medical Detox	s by Initial Prog	Amphetam Other Opia ram 0 0	tes & Sy 0% 0%	/nths(1)	
Admissions Counts Observational Detox Medical Detox Residential	s by Initial Prog	Amphetam Other Opia ram 0 0 0	tes & Sy 0% 0%	/nths(1)	
Admissions Counts Observational Detox Medical Detox Residential JDC Residential	s by Initial Prog	Amphetam Other Opia ram 0 0 0 0	tes & Sy 0% 0% 0%	vnths(1)	
Admissions Counts Observational Detox Medical Detox Residential JDC Residential Adolescent Residential		Amphetam Other Opia ram 0 0 0 0 0 0	tes & Sy 0% 0% 0% 0%	vnths(1)	
Admissions Counts Observational Detox Medical Detox Residential JDC Residential Adolescent Residential Specialized Women Services (SWS)		Amphetam Other Opia ram 0 0 0 0 0 0	tes & Sy 0% 0% 0% 0% 0%	vnths(1)	



## Ozark Guidance Center

#### Catchment Area 2

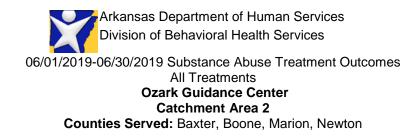
Counties Served: Baxter, Boone, Marion, Newton

Day Treatment (Partial Day)	(	0%					
Detoxification Admissions Outcomes							
Count of Detox admissions which transitioned to another treatment modality, remained in Detox, or exited from Detox and did not seek further treatment							
Total Detox Admissions	0						
Transitioned to Residential	(	0					
Transitioned to Outpatient	(	0					
Transitioned to Day Treatment (Partial Day)	(	0					
Remained in Detox	0	0					
Did not seek further treatment exited from Detox	(	0					
Other	0	0					

# **DISCHARGE DATA**

Treatment Discharge Measurements				
tal program discharges 0				
Reason for discharge	Count	%		
Completed treatment w/no use	0	0		
Client died	0	0		
Client left against professional advice	0	0		
Discharged for noncompliance with program rules - program decision	0	0		
Incarcerated	0	0		
Referred outside this program	0	0		
Transferred to a non-ADMIS program or facility	0	0		
Transferred to another program or facility - ADMIS	0	0		
Treatment completed but still some alcohol and/or drug use	0	0		
Unknown	0	0		

0



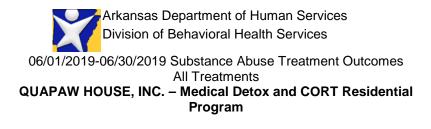
	for Current Discharges <sup>a</sup>			
	At Admi	At Admission <sup>b</sup>		narge
	Count	%	Count	%
Employed at admission and discharge (full time and part time)	0	0	0	0
Educational or skill development program at admission and discharge	0	0	0	0
Homeless at admission and discharge	0	0	0	0
No drug use during month prior to admission and discharge (primary problem)	0	0	0	0
Arrested in the past 30 days prior to admission and discharge	0	0	0	0
Attended social support program (w/ in past 30 days) at admission and discharge	0	0	0	0

Subcontractor(s): Harbor House, Inc., Quapaw House, Inc., Recovery Centers of Arkansas, United Methodist Children's Home, Inc.

<sup>a</sup>National Outcome Measures - A measurement used by Substance Abuse and Mental Health Services Administration (SAMHSA) are composed of domains, outcomes, and measures determine to see whether the expected outcome was achieved.

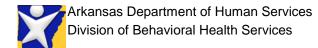
<sup>b</sup>The Admissions data are for all the current discharges clients.

Source: Alcohol Drug Management Information System (ADMIS) CC 08/09/2019



# **ADMISSIONS DATA**

Admissions Count					
Adult Admissions	71				
Adolescent Admissions (Under 18)	0				
Total Admissions	71				
Pregnant Admissions (# included in Adult Admissions)	0				
Treatment Admissions Measurements		Count	%		
Without prior substance abuse treatment		45	63%		
Employed at admission (full time and part time)		11	15%		
Educational or skill development program at admission		1	1%		
Homeless at admission		21	30%		
No substance use during month prior to admission (primar	y problem)	3	4%		
Arrested within the past 30 days prior to admission		8	11%		
ttended social support program (w/ in past 30 days) at admission		10 14%			
Top primary substance used		Alcohol (29)			
		Other Opiates & Synths (18)			
		Methamphetamine (8)			
Admissions Counts	s by Initial Prog	ram			
Observational Detox		0	0%		
Medical Detox		51	72%		
Residential		20	28%		
JDC Residential		0	0%		
Adolescent Residential	Adolescent Residential		0%		
Specialized Women Services (SWS)	Specialized Women Services (SWS)		0%		
Women entering SWS with their children (included	in SWS count)	0	0%		
Outpatient		0	0%		
JDC Outpatient		0	0%		
Day Treatment (Partial Day)		0	0%		



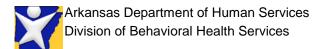
#### 06/01/2019-06/30/2019 Substance Abuse Treatment Outcomes All Treatments QUAPAW HOUSE, INC. – Medical Detox and CORT Residential Program

### **Detoxification Admissions Outcomes**

Count of Detox admissions which transitioned to another treatment modality, remained in Detox, or exited from Detox and did not seek further treatment

Total Detox Admissions	51		
Transitioned to Residential	25	49%	
Transitioned to Outpatient	0	0%	
Transitioned to Day Treatment (Partial Day)	0	0%	
Remained in Detox	0	0%	
Did not seek further treatment exited from Detox	26	51%	
Other	0	0%	

Treatment Discharge Measurements				
Total program discharges	70			
Reason for discharge	Count	%		
Completed treatment w/no use	33	47%		
Client died	0	0%		
Client left against professional advice	3	4%		
Discharged for noncompliance with program rules - program decision	0	0%		
Incarcerated	0	0%		
Referred outside this program	0	0%		
Transferred to a non-ADMIS program or facility	0	0%		
Transferred to another program or facility - ADMIS	32	46%		
Treatment completed but still some alcohol and/or drug use	0	0%		
Unknown	2	3%		



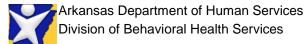
#### 06/01/2019-06/30/2019 Substance Abuse Treatment Outcomes All Treatments QUAPAW HOUSE, INC. – Medical Detox and CORT Residential Program

Total Program Discharges 70	National Outcome Measu for Current Discharges			
	At Admi	ission	At Disch	narge
	Count	%	Count	%
Employed at admission and discharge (full time and part time)	11	16%	11	16%
Educational or skill development program at admission and discharge	1	1%	0	0%
Homeless at admission and discharge	20	29%	14	20%
No drug use during month prior to admission and discharge (primary problem)	3	4%	14	20%
Arrested in the past 30 days prior to admission and discharge	8	11%	0	0%
Attended social support program (w/ in past 30 days) at admission and discharge	10	14%	20	29%

<sup>a</sup>National Outcome Measures - A measurement used by Substance Abuse and Mental Health Services Administration (SAMHSA) are composed of domains, outcomes, and measures determine to see whether the expected outcome was achieved.

<sup>b</sup>The Admissions data are for all the current discharges clients.

Source: Alcohol Drug Management Information System (ADMIS) CC 08/09/2019



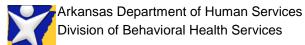
All Treatments

#### QUAPAW HOUSE, INC Catchment Area 5

**Counties Served:** Johnson, Pope, Yell, Conway, Faulkner, Perry, Montgomery, Garland, Pike, Clark, Hot Spring

# **ADMISSIONS DATA**

Admissions Count					
Adult Admissions	23				
Adolescent Admissions (Under 18)	1				
Total Admissions	24				
Pregnant Admissions (# included in Adult Admissions)	0				
Treatment Admissions Measurements		Count	%		
Without prior substance abuse treatment		11	46%		
Employed at admission (full time and part time)		1	4%		
Educational or skill development program at admission		0	0%		
Homeless at admission		6	25%		
No substance use during month prior to admission (prima	ry problem)	5	21%		
Arrested within the past 30 days prior to admission		5	21%		
Attended social support program (w/ in past 30 days) at ac	dmission	6	25%		
		Methamphetamine (11)			
Top primary substance used		Methamph	etamine	e (11)	
Top primary substance used		Methamph Other Opiat			
Top primary substance used					
Top primary substance used		Other Opial	tes &Sy	nths (5)	
Top primary substance used Admissions Counts	s by Initial Prog	Other Opial Heroin (3) Marijuana/	tes &Sy	nths (5)	
	s by Initial Prog	Other Opial Heroin (3) Marijuana/	tes &Sy	nths (5)	
Admissions Counts	s by Initial Prog	Other Opial Heroin (3) Marijuana/ ram	tes &Sy Hashish	nths (5)	
Admissions Counts Observational Detox	s by Initial Prog	Other Opial Heroin (3) Marijuana/ ram 0	tes &Sy Hashish 0%	nths (5)	
Admissions Counts Observational Detox Medical Detox	s by Initial Prog	Other Opiat Heroin (3) Marijuana/ ram 0 2	tes &Sy Hashish 0% 8%	nths (5)	
Admissions Counts Observational Detox Medical Detox Residential	s by Initial Prog	Other Opiat Heroin (3) Marijuana/ ram 0 2 17	tes &Sy Hashish 0% 8% 71%	nths (5)	
Admissions Counts Observational Detox Medical Detox Residential JDC Residential	s by Initial Prog	Other Opiat Heroin (3) Marijuana/ ram 0 2 17 0	tes &Sy Hashish 0% 8% 71% 0%	nths (5)	
Admissions Counts Observational Detox Medical Detox Residential JDC Residential Adolescent Residential		Other Opiat Heroin (3) Marijuana/ ram 0 2 17 0 17 0 1 4	tes &Sy Hashish 0% 8% 71% 0% 4%	nths (5)	



All Treatments

## QUAPAW HOUSE, INC

#### Catchment Area 5

Counties Served: Johnson, Pope, Yell, Conway, Faulkner, Perry,

Montgomery, Garland, Pike, Clark, Hot Spring

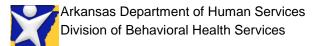
JDC Outpatient	0	0%	
Day Treatment (Partial Day)	0	0%	

## **Detoxification Admissions Outcomes**

Count of Detox admissions which transitioned to another treatment modality, remained in Detox, or exited	ł
from Detox and did not seek further treatment	

Total Detox Admissions	2		
Transitioned to Residential	0	0	
Transitioned to Outpatient	0	0	
Transitioned to Day Treatment (Partial Day)	0	0	
Remained in Detox	0	0	
Did not seek further treatment exited from Detox	0	0	
Other	0	0	

Treatment Discharge Measurements				
Total program discharges	21			
Reason for discharge	Count	%		
Completed treatment w/no use	7	33%		
Client died	0	0%		
Client left against professional advice	6	29%		
Discharged for noncompliance with program rules - program decision	2	10%		
Incarcerated	0	0%		
Referred outside this program	1	5%		
Transferred to a non-ADMIS program or facility	0	0%		
Transferred to another program or facility - ADMIS	2	10%		
Treatment completed but still some alcohol and/or drug use	0	0%		
Unknown	3	14%		



All Treatments

## QUAPAW HOUSE, INC

#### Catchment Area 5

Counties Served: Johnson, Pope, Yell, Conway, Faulkner, Perry,

Montgomery, Garland, Pike, Clark, Hot Spring

Total Program Discharges 21	National Outcome Meas for Current Discharge			
	At Admission <sup>b</sup>		At Discharge	
	Count	%	Count	%
Employed at admission and discharge (full time and part time)	1	5%	1	5%
Educational or skill development program at admission and discharge	0	0%	0	0%
Homeless at admission and discharge	5	24%	2	10%
No drug use during month prior to admission and discharge (primary problem)	3	14%	13	62%
Arrested in the past 30 days prior to admission and discharge	5	24%	0	0%
Attended social support program (w/ in past 30 days) at admission and discharge	4	19%	15	71%

<sup>a</sup>National Outcome Measures - A measurement used by Substance Abuse and Mental Health Services Administration (SAMHSA) are composed of domains, outcomes, and measures determine to see whether the expected outcome was achieved.

<sup>b</sup>The Admissions data are for all the current discharges clients.

Source: Alcohol Drug Management Information System (ADMIS) CC 08/09/2019 Arkansas Department of Human Services Division of Behavioral Health Services 06/01/2019-06/30/2019 Substance Abuse Treatment Outcomes All Treatments **RECOVERY CENTERS OF AR Catchment Area 8 Counties Served:** Saline, Pulaski, Lonoke, Prairie

# **ADMISSIONS DATA**

Admissions Count					
Adult Admissions	22				
Adolescent Admissions (Under 18)	0				
Total Admissions	22				
Pregnant Admissions (# included in Adult Admissions)	0				
Treatment Admissions Measurements		Count	%		
Without prior substance abuse treatment		8	36%		
Employed at admission (full time and part time)		2	9%		
Educational or skill development program at admission		0	0%		
Homeless at admission		7	32%		
No substance use during month prior to admission (primar	y problem)	5	23%		
Arrested within the past 30 days prior to admission		3	14%		
Attended social support program (w/ in past 30 days) at ac	dmission	8	36%		
Top primary substance used		Methamphetamine (13)			
		Alcohol (5)			
		Alcohol (5) Amphetami	ines (1)		
		. ,			
		Amphetami	pine (1)	)	
		Amphetami Benzodiaze	pine (1) cl crack	) x) (1)	
Admissions Counts		Amphetami Benzodiaze Cocaine (ex Marijuana/	pine (1) cl crack	) x) (1)	
Admissions Counts Observational Detox		Amphetami Benzodiaze Cocaine (ex Marijuana/	pine (1) cl crack	) x) (1)	
		Amphetami Benzodiaze Cocaine (ex Marijuana/ ram	pine (1) cl crack Hashish	) x) (1)	
Observational Detox		Amphetami Benzodiaze Cocaine (ex Marijuana/ ram 0	pine (1) cl crack Hashish 0%	) x) (1)	

0

0

0

0%

0%

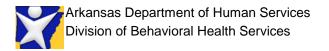
0%

Adolescent Residential

Specialized Women Services (SWS)

Women entering SWS with their children (included in SWS count)

8/9/2019 10:05:58 AM



All Treatments

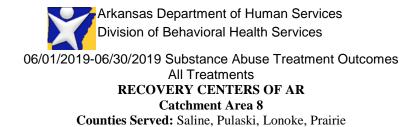
## **RECOVERY CENTERS OF AR**

**Catchment Area 8** 

Counties Served: Saline, Pulaski, Lonoke, Prairie

Outpatient	6	27%					
JDC Outpatient	0	0%					
Day Treatment (Partial Day)	0	0%					
Detoxification Admissions Outco	Detoxification Admissions Outcomes						
Count of Detox admissions which transitioned to another treatment modality, remained in Detox, or exited from Detox and did not seek further treatment							
Total Detox Admissions	0						
Transitioned to Residential	0	0					
Transitioned to Outpatient	0	0					
Transitioned to Day Treatment (Partial Day)	0	0					
Remained in Detox	0	0					
Did not seek further treatment exited from Detox	0	0					
Other	0	0					

Treatment Discharge Measurements				
Total program discharges	17			
Reason for discharge	Count	%		
Completed treatment w/no use	7	41%		
Client died	0	0%		
Client left against professional advice	5	29%		
Discharged for noncompliance with program rules – program decision	3	18%		
Incarcerated	0	0%		
Referred outside this program	0	0%		
Transferred to a non-ADMIS program or facility	0	0%		
Transferred to another program or facility – ADMIS	1	6%		
Treatment completed but still some alcohol and/or drug use	0	0%		
Unknown	1	6%		



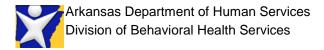
Total Program Discharges 17	National Outcome Measures for Current Discharges <sup>a</sup>			
	At Admission <sup>b</sup>		At Discharge	
	Count	%	Count	%
Employed at admission and discharge (full time and part time)	0	0%	1	6%
Educational or skill development program at admission and discharge	0	0%	0	0%
Homeless at admission and discharge	7	41%	3	18%
No drug use during month prior to admission and discharge (primary problem)	3	18%	10	59%
Arrested in the past 30 days prior to admission and discharge	3	18%	0	0%
Attended social support program (w/ in past 30 days) at admission and discharge	6	35%	12	71%

Subcontractors - Family Service Agency, Better Community Developers, Counseling Clinic, Quality Living Center, United Methodist Children's Home

<sup>a</sup>National Outcome Measures - A measurement used by Substance Abuse and Mental Health Services Administration (SAMHSA) are composed of domains, outcomes, and measures determine to see whether the expected outcome was achieved.

<sup>b</sup>The Admissions data are all the current discharges clients.

Source: Alcohol Drug Management Information System ADMIS CC 08/09/2019



All Treatments

## SOUTHWEST ARKANSAS COUNSELING AND MENTAL HEALTH

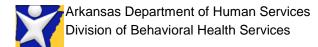
CENTER Catchment Area 7

**Counties Served**: Calhoun, Columbia, Dallas, Hempstead, Howard, Calhoun, Columbia, Dallas, Hempstead, Howard, Lafayette, Little River, Miller, Nevada, Ouachita, Sevier, Union

# **ADMISSIONS DATA**

Admissions Count					
Adult Admissions	24				
Adolescent Admissions (Under 18)	0				
Total Admissions	24				
Pregnant Admissions (# included in Adult Admissions)	0				
Treatment Admissions Measurements		Count	%		
Without prior substance abuse treatment		21	88%		
Employed at admission (full time and part time)		4	17%		
Educational or skill development program at admission		1	4%		
Homeless at admission		0	0%		
No substance use during month prior to admission (primary p	problem)	4	17%		
Arrested within the past 30 days prior to admission		0	0%		
Attended social support program (w/ in past 30 days) at adm	ission	6	25%		
Top primary substance used		Methamphetamine (10)			
		Marijuana/Hashish (9)			
		Other Opiates & Synths (2)			
		Alcohol (2)			
Admissions Counts by	y Initial Prog	ram			
Observational Detox		0	0%		
Medical Detox		0	0%		
Residential		13	54%		
JDC Residential		0	0%		
		0	0%		
Adolescent Residential					
Specialized Women Services (SWS)		0	0%		

8/9/2019 10:10:18 AM



All Treatments

### SOUTHWEST ARKANSAS COUNSELING AND MENTAL HEALTH

## CENTER

## Catchment Area 7

**Counties Served**: Calhoun, Columbia, Dallas, Hempstead, Howard, Calhoun, Columbia, Dallas, Hempstead, Howard, Lafayette, Little River, Miller, Nevada, Ouachita, Sevier, Union

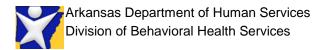
Outpatient	11	46%	
JDC Outpatient	0	0%	
Day Treatment (Partial Day)	0	0%	

#### **Detoxification Admissions Outcomes**

Count of Detox admissions which transitioned to another treatment modality, remained in Detox, or exited from Detox and did not seek further treatment

Total Detox Admissions	0		
Transitioned to Residential	0	0	
Transitioned to Outpatient	0	0	
Transitioned to Day Treatment (Partial Day)	0	0	
Remained in Detox	0	0	
Did not seek further treatment exited from Detox	0	0	
Other	0	0	

Treatment Discharge Measurements			
Total program discharges	9		
Reason for discharge	Count	%	
Completed treatment w/no use	2	22%	
Client died	0	0%	
Client left against professional advice	4	44%	
Discharged for noncompliance with program rules - program decision	3	33%	
Incarcerated	0	0%	
Referred outside this program	0	0%	
Transferred to a non-ADMIS program or facility	0	0%	
Transferred to another program or facility - ADMIS	0	0%	
Treatment completed but still some alcohol and/or drug use	0	0%	



All Treatments

#### SOUTHWEST ARKANSAS COUNSELING AND MENTAL HEALTH

CENTER

Catchment Area 7

**Counties Served**: Calhoun, Columbia, Dallas, Hempstead, Howard, Calhoun, Columbia, Dallas, Hempstead, Howard, Lafayette, Little River, Miller, Nevada, Ouachita, Sevier, Union

Unknown	0 0%			
Total Program Discharges 9	National Outcome Measures for Current Discharges <sup>a</sup>			
	At Admission <sup>b</sup> At Discharge			narge
	Count	%	Count	%
Employed at admission and discharge (full time and part time)	0	0%	0	0%
Educational or skill development program at admission and discharge	1	11%	0	0%
Homeless at admission and discharge	0	0%	1	11%
No drug use during month prior to admission and discharge (primary problem)	0	0%	0	0%
Arrested in the past 30 days prior to admission and discharge	0	0%	0	0%
Attended social support program (w/ in past 30 days) at admission and discharge	2	22%	7	78%

Subcontractors - Quapaw House, Harbor House, United Methodist Children's Home, and 10<sup>th</sup> District Substance Abuse Program dba New Beginnings C.A.S.A.

<sup>a</sup>National Outcome Measures - A measurement used by Substance Abuse and Mental Health Services Administration (SAMHSA) are composed of domains, outcomes, and measures determine to see whether the expected outcome was achieved.

<sup>b</sup>The Admissions data are all the current discharges clients.

Source: Alcohol Drug Management Information System ADMIS CC 08/09/2019